

Furniture

Furniture Sales Tools

Floor Sample Program

Nothing sells furniture better than samples on your showroom floor. Increase your furniture sales with a floor sample of one of these fine tables. Please inquire for additional details and restrictions.

Table	Poster #	Table	Poster #
Bieffe	PSTR-BIEFFE	Fold-A-Matic	PSTR-FM
CC2001A	PSTR-2001A	Integra	PSTR-INT
CC2001D	PSTR-2001D	MiniMaster	PSTR-MM
CC2001E	PSTR-2001E	Onyx	PSTR-ONYX
CC2005ER	PSTR-2005ER	Opal	PSTR-OPAL
CC2005C	PSTR-2005C	Pavillon	PSTR-PAV
CC2005EBWR	PSTR-2005EBWR	Professional	PSTR-PROF
CC2007SBR	PSTR-2007SBR	Reflex	PSTR-REF
CraftMaster	PSTR-CM	Titan	PSTR-TITAN
CraftMaster Jr	PSTR-CMJR	Vista	PSTR-VISTA
CraftMaster II	PSTR-CMII	Workcenter	PSTR-WC
Design Master	PSTR-DM	WorkMaster	PSTR-WM
Elite	PSTR-ELITE	WorkMaster Jr.	PSTR-WMJ
Ensign	PSTR-ENS		



These attractively-designed posters will surely help increase furniture sales! Hang a poster in your front window, display it by a floor model, or create a self-service kiosk showing all of our furniture products. These informative tools pull consumers in. Order posters today! Refer to item numbers listed on right when ordering.

- Posters are 18" x 24"
- Limit one printed poster per item per store location
- Available free of charge to Alvin dealers
- PDF files are available for download from www.alvinco.com for in-store or electronic presentation to consumers



CM40-3-WBR



CraftMaster Jr.™



CraftMaster IITM



CraftMaster III[™]



CM III Split-Top™

CraftMaster[™]. the crafted original.

Many have copied it, none have duplicated it. The ultimate in function, utility, and convenience at an affordable price for the artist or hobbyist, the CraftMaster™ series tables have been designed from the bottom up to meet your creative needs. Providing plenty of workspace that tilts easily for a comfortable working angle. Don't settle for anything less than the crafted original.





ALVIN® CraftMaster™ Art, Drawing and Hobby Table

The ultimate in function, utility, and convenience at an affordable price for the artist or hobbyist, the height-adjustable CraftMaster™ has been designed from the bottom up to meet your creative needs and is certain to satisfy both children and adults, beginning artists and professionals. The attractive 24" x 40" tabletop provides plenty of workspace and tilts easily for a comfortable working angle to suit any project or style. Outstanding features include:

- 24" x 40" top with rounded corners
- One-hand tilt-angle mechanism adjusts tabletop from 0° to 30°
- Height adjusts 28" to 32" in the horizontal position using casters or 26" to 30" using floor glides (both sets included)
- Two sets of 3-drawer storage units, each 7"w x 7"h x 10" deep
- Metal pencil ledge and plastic instrument tray both included
- Sturdy tubular steel construction, 11/2" diameter with powder-coated finish
- Footrest crossbar with rubber tread and 21" of leg room
- Tabletop and base packed securely in one UPS-able carton

No.	Descri	ption (Base	, Size, Top)	Weight	SRP
CM40-3-WBR	Black	24" x 40"	Cherry woodgrain	51 lbs.	\$199.00 ea
CM40-4-WB	White	24" x 40"	Maple woodgrain	51 lbs.	199.00 ea
CM40-4-XB	White	24" x 40"	White	51 lbs.	199.00 ea



ALVIN® CraftMaster II™ Deluxe Art, Drawing and Hobby Table

An enlarged version of our successful original table, the CraftMaster IITM has a bigger top, more storage, and more leg room. The attractive 28" x 40" tabletop combines with left and right storage trays to create an overall 28" x 48" work surface. Outstanding features include:

- 28" x 40" tabletop with rounded corners
- Left and right storage trays are each 4" wide, have an assortment of compartment sizes and include removable covers
- One hand tilt mechanism adjusts tabletop from 0° to 30°
- Height adjusts 28" to 32" in the horizontal position using casters or 26" to 30" using floor glides (both sets included)
- Two sets of 4-drawer storage units, each 7"w x 9"h x 10"d
- Metal pencil ledge and plastic instrument tray both included
- Sturdy tubular steel construction, 11/2" diameter with powder-coated finish
- Footrest crossbar with rubber tread and 29" of leg room
- Tabletop and base packed securely in one UPS-able carton

No.	Description (Base, Size, Top)			Weight	SRP
CM48-3-WBR	Black	28" x 40"	Cherry woodgrain	65 lbs.	\$279.00 ea
CM48-4-WB	White	28" x 40"	Maple woodgrain	65 lbs.	279.00 ea



ALVIN® CraftMaster Jr.™ Art, Drawing and Hobby Table

The most recent addition to our successful line of art and hobby tables, the fixed height CraftMaster Jr. $^{\text{TM}}$ is certain to satisfy both children and adults, beginning artists and professionals. The attractive 24" x 40" tabletop provides plenty of workspace and tilts easily for a comfortable working angle to suit any project or style. Outstanding features include:

- 24" x 40" cherry woodgrain top with rounded corners
- \bullet One-hand tilt mechanism adjusts tabletop from 0° to 30°
- Comfortable fixed height: 30" using casters and 29" with floor glides
- Two supply storage drawers, each 7"w x 10"d x 2"h
- Metal pencil ledge and plastic instrument tray both included
- Sturdy tubular steel construction, 11/2" diameter, powder-coated black finish
- Footrest crossbar with rubber tread and 30" of leg room
- Easy to assemble
- Tabletop and base packed securely in one UPS-able carton

No. Description (Base, Size, Top) Weight SRP
CM30-3-WBR Black 24" x 40" Cherry woodgrain 45 lbs. \$129.00 ea





3 Year

Warranty

Warranty

New

Side view of CM50-3-WBR



ALVIN® CraftMaster III™ Drafting, Drawing, and Art Tables

A larger and more robust version of the popular CraftMaster™ series of tables, the CraftMaster III™ was designed for serious students, artists, and professionals who prefer a truly drafting-height table. It features an enlarged leg frame design, readily accepts standard parallel straightedges, and maintains an attractive color scheme that fits well in most homes, offices, and studios.

- Available with 30" x 42" or 36" x 48" cherry woodgrain tabletops
- Height adjusts from 35-39½" with top in flat position using casters and 33½"-38" using floot glides
- One hand tilt-angle mechanism adjusts tabletop from 0° to 30°
- Built-in storage shelf is 11" deep with backstop. 30" long for CM50 and 36" long for CM55
- · Casters and floor glides both included
- · Metal pencil ledge and plastic instrument tray both included
- Sturdy tubular steel construction 1½" diameter with powder-coated finish
- · Footrest crossbar with rubber tread and plenty of leg room
- Tabletop and base packed securely in one carton

	No.	Description (Base, Size, Top)			Weight	SRP
	CM50-3-WBR	Black	30" x 42"	Woodgrain	56 lbs.	\$229.00 ea
A	CM55-3-WBR	Black	36" x 48"	Woodgrain	66 lbs.	269.00 ea
-	CIVIDO-3-WDN	DIACK	30 X 40	vvoougrain	oo ibs.	209.00 6

ALVIN® CraftMaster III™ Split-Top Drafting, Drawing and Art Table


A larger and more robust version of the popular CraftMaster™ series of tables, the CraftMaster III™ Split-Top was designed for those who prefer two independent work surfaces: one that tilts for drawing and one that's fixed for holding a laptop, books, tools, or beverage. Serious students, artists, and professionals will find this table unmatched in function, performance, and value. It is truly drafting-height and features an enlarged leg frame design, readily accepts standard parallel straightedges, and maintains an attractive color scheme that fits well in most homes, offices, and studios.

- Tilt-adjustable 30" x 42" section on the left and fixed 30" x 18" section on the right. Total work area is 30" x 60"
- Height adjusts from 35-39½" with top in flat position using casters and 33½-38" using floor glides
- One hand tilt-angle mechanism adjusts tabletop from 0° to 30°
- Built-in storage shelf is 11" deep x 40" long, with backstop
- Set of four drawers 7"w x 9"h x 10"d for storage
- Casters and floor glides both included for you to choose from
- · Metal pencil ledge and plastic instrument tray both included
- Sturdy tubular steel construction, 11/2" diameter with powder-coated finish
- Footrest crossbar with rubber tread and 40" of leg room
- Tabletop and base packed securely in one carton

No. Description (Base, Size, Top) Weight SRP

▲ CM60-3-WBR Black 30" x 60" overall Woodgrain

30" x 42" tilting and 30" x 18" fixed 76 lbs. \$299.00 ea



▲ Oversized item, shipped by truck.

ALVIN® Creative Centers



ALVIN® Creative Center - CC2005EBWR

This sophisticated woodgrain and black drafting-height table combination not only looks great, but will service all your creative needs. Fold-away design for convenient storage. All components packed securely in one UPS-able box.

Onyx Drawing Table

Black base with reversible 30" x 42" tabletop – white Melamine® on one side, cherry woodgrain Melamine® on the other. Height adjusts from 29" to 44" in the horizontal position. Angle adjusts from 0° to 45°. Pencil ledge included.

Gas-Lift Drafting Chair

Black upholstered seat and backrest. Gas cylinder mechanism adjusts height from 23" to 28". Teardrop footrest.

Swing Arm Lamp

61/2" black metal shade. Takes 100w bulb. Spring arm and knob. Arm length extends to 32". Locks securely in any position.

Storage Tray

Sturdy, multi-compartment, black plastic side tray to hold all your supplies. 31½" long and 6" wide. Installs either left or right side.

No.	Description	Weight	SRP
CC2005EBWR	Creative Center	78 lbs.	\$339.00 ea

ALVIN® Creative Center – CC2001A

Our most popular table combination for every creative need. Fold-away design for convenient storage. All components packed securely in one UPS-able box.

Onvx Drawing Table

White base with 30" x 42" white Melamine® tabletop. Height adjusts from 29" to 44" in horizontal position. Angle adjusts from 0° to 45°. Pencil ledge included.

Gas-Lift Office Chair

Black upholstered seat with height and depth adjustable backrest. Gas cylinder mechanism adjusts height from $16\frac{1}{2}$ " to $21\frac{1}{2}$ ".

Swing Arm Lamp

 $6\,1\!\!/\!\!\!2"$ white metal shade. Takes 100w bulb. Spring arm and knob. Arm length extends to 32". Locks securely in any position.

Storage Tray

Sturdy, multi-compartment, black plastic side tray to hold all your supplies. Installs either left or right side. 31% long and 6" wide.

No.	Description	Weight	SRP
CC2001A	Creative Center	78 lbs.	\$299.00 ea



ALVIN® Creative Center - CC2001D

Geared for the more serious student. This heavy-duty tubular steel design offers superior strength and durability. All components packed securely in one UPS-able box.

Vista Table Base

Contemporary tubular metal design. Round 1%" diameter heavy gauge steel. Adjusts 30" to 40" in horizontal position. Gray finish with angle adjustment of 0° to 90° .

30" x 42" Table Top

White Melamine® table top with black vinyl edging.

Gas-Lift Drafting Chair

Black upholstered seat with height and depth adjustable backrest. Gas cylinder mechanism adjusts height from 23" to 27". Teardrop footrest. Molded foam seat.

Storage Tray

Sturdy, multi-compartment black plastic side tray to hold all your supplies. Installs either left or right side. $31\frac{1}{2}$ long and 6" wide.

No.	Description	Weight	SRP
CC2001D	Creative Center	87 lbs.	\$349.00 ea

ALVIN® Creative Center - CC2001E

A drafting-height table combination for all your creative needs. Fold-away design for convenient storage. All components packed securely in one UPS-able box.

Onvx Drawing Table

White base with 30" x 42" white Melamine® tabletop. Height adjusts from 29" to 44" in horizontal position. Angle adjusts from 0° to 45°. Pencil ledge included.

Gas-Lift Drafting Chair

Black upholstered seat and backrest. Gas cylinder mechanism adjusts height from 23" to 28". Teardrop footrest.

Swing Arm Lamp

61/2" white metal shade. Takes 100w bulb. Spring arm and knob. Arm length extends to 32". Locks securely in any position.

Storage Tray

Sturdy, multi-compartment, black plastic side tray to hold all your supplies. Installs either left or right side. 311/2" long and 6" wide.

No.	Description	Weight	SRP
CC2001E	Creative Center	78 lbs.	\$299.00 ea

ALVIN® Creative Center with Shaped Top - CC2007SBR

Tabletop has front cutout area that allows closer access and greater reach to the entire work area. Comfortable on forearms, with rounded corners all around for comfort. Chair tucks in flush to save space. Fold-away design for convenient storage. All components packed securely in one UPS-able box.

Onyx Drawing Table

Black base with reversible 30" x 42"tabletop - white Melamine® on one side, cherry woodgrain Melamine® on the other. Height adjusts from 29" to 44" in horizontal position. Angle adjusts from 0° to 45°.

Gas-Lift Drafting Chair

Black upholstered seat and depth adjustable backrest. Gas cylinder mechanism adjusts height from 23" to 28". Teardrop footrest.

Swing Arm Lamp

61/2" black metal shade. Takes 100w bulb. Spring arm and knob. Arm length extends to 32". Locks securely in any position.

Storage Trav

Sturdy, multi-compartment, black plastic side tray to hold all your supplies. Installs either left or right side. 311/2" long and 6" wide.

No.	Description	Weight	SRP
CC2007SBR	Creative Center	76 lbs.	\$339.00 ea

ALVIN® Pavillon Creative Center - CC2008

A perfect Creative Center package for the aspiring artist. Despite its light and attractive appearance, this wood pedestal table is surprisingly strong, stable, and sturdy. All components packed securely in one UPS-able box.

Pavillon Art and Drawing Table

Solid hardwood construction with a smooth, lacquered finish and brass hardware. 28" x 42" tabletop with solid tone brown surface and rounded corners. Height adjusts from 31" to 40" in the horizontal position. Angle adjusts from 0° to 60°. Pencil ledge included.

Gas-Lift Drafting Chair

Black upholstered seat and a depth-adjustable backrest. Gas cylinder mechanism adjusts height from 23" to 28". Teardrop footrest.

Swing Arm Lamp

61/2" black metal shade. Accepts 100w bulb. Spring arm and knob. Arm length extends to 32". Locks securely in any position.

No.	Description	Weight	SRP
CC2008	Creative Center	64 lbs.	\$349.00 ea







ALVIN® MiniMaster

A sturdy, 4-post steel table that is perfect for art, hobby, crafts, graphic arts, and all kinds of creative work in the home, dorm, studio, or office. Built tough to provide years of service, the MiniMaster comes with a durable, rounded corner tabletop and an easy-to-adjust height mechanism with 1" increments.

- 24" x 36" top in white or cherry woodgrain with rounded corners
- Height adjusts from 27" to 40" in the horizontal position
- Easy-to-adjust height mechanism with 1" increments
- Board angle adjusts from 0° to 30°
- Includes 23" pencil ledge and built-in storage shelf 27" long x 81/2" deep
- · Casters and floor glides both included
- · Base and tabletop packaged in one UPS-able carton
- · Five year limited warranty

No.	Description	(Base, Size,	Top)	Weight	SRP
MM36-3-WBR	Black	24" x 36"	Woodgrain	38 lbs.	\$149.00 ea
MM36-5	Gray	24" x 36"	White	38 lbs.	149.00 ea



ALVIN® MiniMaster II

A sturdy, 4-post steel table that is perfect for art, hobby, crafts, graphic arts, and all kinds of creative work in the home, dorm, studio, or office. Built tough to provide years of service, the MiniMaster II comes with a durable rounded corner tabletop and an easy-to-adjust height mechanism with 1" increments.

- 24" x 40" top in white or cherry woodgrain with rounded corners
- One-hand ratcheted tilt mechanism adjusts board angle from 0° to 30°
- Height adjusts from 29" to 41" in the horizontal position
- · Easy-to-adjust height mechanism with 1" increments
- Includes 23" pencil ledge and built-in storage shelf 30" long x 81/2" deep
- · Casters and floor glides both included
- · Base and tabletop packaged in one UPS-able carton
- Five year limited warranty

No.	Descript	ion (Base, Size	e, Top)	Weight	SRP
MM40-3-WBR	Black	24" x 40"	Woodgrain	46 lbs.	\$179.00 ea
MM40-4-XB	White	24" x 40"	White	46 lbs.	179.00 ea



ALVIN® Pavillon Art and Drawing Table

Perfect table for the aspiring artist, crafter, or hobbyist. Despite its light and attractive appearance, this table is surprisingly strong, stable, and sturdy.

- Board angle adjusts 0° to 60°
- Height adjusts 31" to 40", firmly secured by twin adjustment knobs
- Solid wood base construction with smooth, cherry-color finish
- Supplied with 24" wood pencil ledge and brass hardware
- · Natural, unfinished wood top includes vinyl edges
- Cherry woodgrain Melamine® tabletop includes rounded corners

No.	Descrip	tion (Base,	Size, Top)	Weight	SRP
AP436	Wood	24" x 36"	Unfinished wood	30 lbs.	\$235.00 ea
AP442	Wood	31" x 42"	Unfinished wood	39 lbs.	250.00 ea
AP436-WBR	Wood	24" x 36"	Cherry Melamine®	30 lbs.	235.00 ea
AP442-WBR	Wood	30" x 42"	Cherry Melamine®	39 lbs.	255.00 ea

ALVIN® Titan Solid Oak Drafting Tables

Attractive, functional, and durable, this 4-post drafting table is constructed from the finest quality solid red oak using through-bolt hardware to ensure it will stand up to years of use. The natural oak or deep walnut finish is well protected by two coats of clear lacquer while the warp-free tabletop has a long-lasting Melamine® laminate. Tilt mechanism enables user to quickly and easily adjust the top angle from 0° to 45°. Available in 30" office height without drawer, and 37" drafting height with drawer. (23"d x 31"w x 1½"h inside dimensions). Limited lifetime warranty.

	No. D	escription (E	Base, Top S	ize)	Weight	SRP
	37" drafting	height table				
	WTB42	Oak base	drawer	31" x 42"	80 lbs.	\$570.00 ea
	WTB48	Oak base	drawer	36" x 48"	90 lbs.	595.00 ea
	WTB60	Oak base	drawer	37½" x 60"	105 lbs.	655.00 ea
	WTB42-WA	Walnut base	drawer	31" x 42"	80 lbs.	580.00 ea
•	WTB48-WA	Walnut base	drawer	36" x 48"	90 lbs.	610.00 ea
	30" office he	eight table				
	WOB42	Oak base	no drawer	31" x 42"	65 lbs.	435.00 ea
•	WOB48	Oak base	no drawer	36" x 48"	75 lbs.	455.00 ea
•	WOB60	Oak base	no drawer	37½" x 60"	90 lbs.	515.00 ea
	WOB42-WA	Walnut finish	no drawer	31" x 42"	65 lbs.	445.00 ea
•	WOB48-WA	Walnut finish	no drawer	36" x 48"	75 lbs.	470.00 ea



ALVIN® Titan II Solid Oak Drafting Tables

Attractive, functional, and durable, the 4-post Titan II drafting tables are designed for larger top sizes and constructed from the finest quality solid red oak using through-bolt hardware to ensure a lifetime of use. The natural oak finish is well protected by two coats of clear lacquer while the warp-free tabletops have long-lasting white melamine laminate. Tilt mechanism enables user to easily adjust the top angle from 0° to 35°. Limited lifetime warranty.

- · Finest quality solid red oak with clear lacquer finish
- Angle adjustment from 0° to 35°
- 37½" height for Titan II, 36" height for Titan II Split-Top
- Optional drawer set for 37½" x 60" and 37½" x 72" sizes consists of 23"I x 31"w x 1½" reference drawer, and 23"I x 8"w x 3½" tool drawer with smooth roller bearing slides and keyed lock

Split-Top model is ideal for drawing on one side and keeping tools on the other. Features a tilt-adjustable $37\frac{1}{2}$ " x 42" section and $37\frac{1}{2}$ " x 18" fixed section. Total surface $37\frac{1}{2}$ " x 60". 23"I x 8"w x $3\frac{1}{2}$ " tool drawer with keyed lock.

Surface 37 72 X 60 . 23 1 X 6 W X 372 tool drawer with keyed lock.						
No.	Description (Base, Size, Top)	Weight	SRP			
Titan II						
▲ WLB60	Oak base 37½" x 60" White					
	2 oak drawers	137 lbs.	\$895.00 ea			
▲ WLB60ND	Oak base 37½" x 60" White					
	(no drawers)	107 lbs.	640.00 ea			
▲ WLB72	Oak base 37½" x 72" White					
	2 oak drawers	146 lbs.	940.00 ea			
▲ WLB72ND	Oak base 37½" x 72" White					
	(no drawers)	116 lbs.	685.00 ea			
▲ WLB	Oak base only	50 lbs.	485.00 ea			
TDS	Tool and reference drawer set only	30 lbs.	260.00 ea			
Titan II Split-To	p					
▲ WSB60	Oak base 37½" x 60" White					
	371/2" x 42" tilting and 371/2" x 18" fixed to	ops				
	Tool drawer included with keyed lock	141 lbs.	750.00 ea			







ALVIN® Onyx

One of our most popular items, this contemporary fold-away drafting-height table is perfect for home, office, and dormitory. The sturdy, 1½" diameter tubular steel frame, is easy to set up and is available in either black or white powder-coated finish that will provide years of service. The four telescoping legs allow the tabletop surface to easily adjust from 29" to 44" in the horizontal position and tilt from 0° to 45°. Fold-away gate hinges permit base to fold flat in seconds to 5" for convenient storage. Base and board ship in separate cartons except for ONX40-4.

	No.	Descrip	tion (Base,	Size, Top)	Weight	SRP
	ONX36-3	Black	24" x 36"	White	36 lbs.	\$175.00 ea
	ONX36-4	White	24" x 36"	White	36 lbs.	175.00 ea
	ONX42-3	Black	30" x 42"	White	42 lbs.	190.00 ea
	ONX42-4	White	30" x 42"	White	42 lbs.	190.00 ea
New	ONX40-4	White Tableton	28" x 42" and base s	White hipped in one	38 lbs. e carton	139.00 ea
	ONXB-3 ONXB-4		ase only ase only		16 lbs. 16 lbs.	119.00 ea 119.00 ea

New

ALVIN® Storage Shelf for Onyx Table

A great addition to the Onyx folding table, this sturdy steel shelf provides both storage and exceptional stability. Easy to install and remove without tools, allowing the Onyx to be folded conveniently for transportation and storage. Available in two sizes, both 26¾" long. The 9" deep shelf works best with 24" x 36" tops. The 12" deep shelf works best with 30" x 42" tops. Durable black powder-coated finish. Note: These shelves fit Onyx tables produced after October 2007 only. (The table back crossbar must be level with the side crossbars.) Individually boxed.

		Shipping	
No.	Description	Weight	SRP
ONX-09	9" x 263/4"	5 lbs.	\$29.95 ea
ONX-12	12" x 263/4"	6 lbs.	34.95 ea



ALVIN® King-Size Onyx

Practical fold-away design for the home, studio, or dorm. Height adjusts from 30" to 44" in the horizontal position. Features easy-to-adjust tabletop tilt from 0° to 45°, sturdy 1½° diameter tubular steel construction, reinforced hinge design, and durable powder-coated finish. Folds to 5" thick for compact storage. Includes 12" x 39" stabilizing steel storage shelf, and a 44" metal pencil ledge. Accepts table top sizes 36" x 48", and 37½" x 60".

No.	Descript	ion (Base, Size	,Top)	Weight	SRP
▲ OXL48-3	Black	36" x 48"	White	65 lbs.	\$280.00 ea
▲ OXL48-4	White	36" x 48"	White	65 lbs.	280.00 ea
▲ OXL60-3	Black	37½" x 60"	White	81 lbs.	350.00 ea
▲ OXL60-4	White	37½" x 60"	White	81 lbs.	350.00 ea
OXLB-3	Black bas	se only		24 lbs.	175.00 ea
OXLB-4	White bas	se only		24 lbs.	175.00 ea



ALVIN® Opal

Extremely versatile, the Opal table folds to approximately 5" in width for easy storage. The Opal features a unique oval and round tubular base design for stability. It's perfectly suited for graphic artists or students on the go. Board angle adjusts from 0° to 45° with an adjustable height of 29" to 44" in the horizontal position. Base is 11½" diameter steel tubing. Distance between legs is 28¾". Unique double-bend back legs. Warp-free white Melamine® tabletop. Base available in white or black powder coat finish.

No.	Descri	ption (Base,	Size, Top)	Weight	SRP
OP36-3	Black	24" x 36"	White	50 lbs.	\$270.00 ea
OP36-4	White	24" x 36"	White	50 lbs.	270.00 ea
OP42-3	Black	31" x 42"	White	59 lbs.	295.00 ea
OP42-4	White	31" x 42"	White	59 lbs.	295.00 ea
▲ OP48-3	Black	36" x 48"	White	71 lbs.	320.00 ea
▲ OP48-4	White	36" x 48"	White	71 lbs.	320.00 ea
OPB-3	Black base only			30 lbs.	210.00 ea
OPB-4	White b	ase only		30 lbs.	210.00 ea





ALVIN® WorkMaster®

A 4-post table that adjusts easily, from front or rear, for a comfortable work angle. Versatile and attractive, the WorkMaster can be used as a reference table, computer workstation, or drafting table. Counter-balance not required when using drafting machine. Ideal for architects.

- Angle adjusts from 0° to 40°
- Height adjusts from 29" to 46" in horizontal position
- Base of 1½" x 1½" heavy-gauge steel tubing
- 12" x 42" storage shelf
- Warp-free white Melamine® tabletop
- · Base available in black or white powder coat finish

	No.	Descripti	on (Base, Size,	Top)	Weight	SRP
▲	WM48-3-XB	Black	36" x 48"	White	100 lbs.	\$425.00 ea
▲	WM48-4-XB	White	36" x 48"	White	100 lbs.	425.00 ea
▲	WM60-3-XB	Black	37½" x 60"	White	116 lbs.	490.00 ea
▲	WM60-4-XB	White	37½" x 60"	White	116 lbs.	490.00 ea
▲	WM72-3-XB	Black	37½" x 72"	White	125 lbs.	530.00 ea
▲	WM72-4-XB	White	37½" x 72"	White	125 lbs.	530.00 ea
	WMB-3	Black bas	se only		59 lbs.	315.00 ea
	WMB-4	White bas	se only		59 lbs.	315.00 ea







ALVIN® WorkMaster Jr.

A durable, 4-post table that is versatile and sturdy with built-in strength for hard, long-term use. The angle of the work surface can be adjusted easily from either front or rear. Sturdy base constructed of 1" x 1" heavy-gauge steel tubing. Can also be used as a spacious reference table. Ideal for drafting, mechanical drawing, and architecture.

- Warp-free 31" x 42" or 36" x 48" white Melamine® board
- Angle adjusts from 0° to 35°
- Height adjusts from 29" to 44" in the horizontal position
- Base available in black or white with 12" x 32" storage shelf

	No.	Descript	ion (Base, Size	, Top)	Weight	SRP
	WMJ-3-XB	Black	31" x 42"	White	68 lbs.	\$310.00 ea
	WMJ-4-XB	White	31" x 42"	White	68 lbs.	310.00 ea
	WMJ48-3-XB	Black	36" x 48"	White	80 lbs.	335.00 ea
▲	WMJ48-4-XB	White	36" x 48"	White	80 lbs.	335.00 ea
	WMJB-3	Black ba	ise only		39 lbs.	225.00 ea
	WMJB-4	White bas	se only		39 lbs.	225.00 ea



WorkMaster Jr.

▲ Oversized item, shipped by truck.

LIMITED WARRANTY

Alvin & Company, Inc. warrants all of its products to be free from manufacturing defects, under normal use and conditions, for a period of 90 days from the date of original purchase from Alvin, unless otherwise indicated. Extended warranties where applicable cover steel table bases only, not tabletops. Please call or visit our website for full warranty details.







ALVIN® DesignMaster 4-Post Steel Drawing Tables

Compared to any other drawing table on the market this is, without a doubt, a table of superior strength and durability with a lifetime guarantee. The DesignMaster is made of 18-gauge steel tubing (not pre-fab sheet steel) and table height is 37" that can adjust from 0° to 45°. The legs are welded together to form a 3" x 2" post for maximum strength, stability, and rigidity. All metal parts are scratch resistant, electro-static powder coated. Tabletop board and supporting panels are made of 3/4" therma-fuse Melamine®. Tabletop sizes are 37½"w x 60"l x 3/4" thick and 37½"w x 72"l x 3/4" thick. Surface is smooth, durable, white matte Melamine®, trimmed with bonded black vinyl edges.

The table is offered with or without tool and reference drawers. Tool drawer size is 23"l x 8"w x 3½"d and reference drawer size is 23"l x 31"w x 1½"d. Tool drawer is supplied with lock and equipped with ball-bearing slides. All bases are equipped with built-in fittings for the purchase of the two drawers if not bought originally.

N	lo.	Description	(Base, Size,	Тор)	Weight	SRP
▲ D	M60CT	Gray base	37½" x 60"	White		
		2 gray drawei	rs		153 lbs.	\$920.00 ea
▲ D	M60CT-BK	Black base	37½" x 60"	White		
		2 white drawe	ers		153 lbs.	920.00 ea
▲ D	M60ND	Gray base	37½" x 60"	White		
		(no drawers)			129 lbs.	710.00 ea
▲ D	M60ND-BK	Black base	37½" x 60"	White		
		(no drawers)			129 lbs.	710.00 ea
) A D	M72CT	Gray base	37½" x 72"	White		
		2 gray drawei	rs		166 lbs.	965.00 ea
) A D	M72CT-BK	Black base	37½" x 72"	White		
		2 white drawe	ers		166 lbs.	965.00 ea
) A C	M72ND	Gray base	37½" x 72"	White		
		(no drawers)			138 lbs.	755.00 ea
) A C	M72ND-BK	Black base	37½" x 72"	White		
		(no drawers)			138 lbs.	755.00 ea
	MB	Gray base on	ly		72 lbs.	560.00 ea
	MB-BK	Black base or	nly		72 lbs.	560.00 ea
	M2D	Tool and Refe	erence			
		Drawer Set (g	gray)		28 lbs.	215.00 ea
0	M2D-WH	Tool and Refe	erence			
		Drawer Set (v	vhite)		28 lbs.	215.00 ea

ALVIN® DesignMaster 4-Post Compact Drawing Table

A smaller version, but the same superior strength and durability as the full-size DesignMaster. Tabletop is smooth, durable, white matte Melamine $^\circ$, 36"w x 48"l. Table height is 37". Reference drawer is 23"d x 31"w x 1½"h.

No. ▲ DM48CT	Description (Base, Size, Top) Gray base 36" x 48" White	Weight	SRP
	1 gray reference drawer	117 lbs.	\$690.00 ea

ALVIN® DesignMaster 4-Post Office Height Drawing Table

Table height is 28" for convenient access from your work station or desk. The same features as the DesignMaster Compact version without a drawer.

No.	Description (Base, Size, To	ор)	Weight	SRP
▲ DM48LT	Gray base 36" x 48" V	Vhite		
	(no drawers)		91 lbs.	\$550.00 ea

MAYLINE® Ranger® Steel 4-Post Tables

Perhaps the strongest tables on the market. Extremely durable and stable, models are 37" high, come complete with tool and shallow reference drawers, and feature a work surface that tilts from the horizontal position to 50°. The Ranger® model has a woodgrain Melamine® tabletop with steel end cleats, a front rub rail, and a lock on the tool drawer. Desert Sage base color only. Ships from ALVIN® stock. Other models or colors available by special order drop-ship.

No.	Tabletop Size	Weight	SRP
▲ 7734B-DS	37½" x 48"	159 lbs.	\$1197.00 ea
▲ 7736B-DS	37½" x 60"	176 lbs.	1271.00 ea
▲ 7737B-DS	37½" x 72"	206 lbs.	1366.00 ea

▲ Oversized item, shipped by truck.

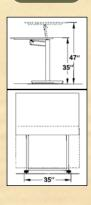
ALVIN® Ensign

Designed to enhance any working environment, the Ensign is an example of practicality, convenience, and functional design. Tabletop height and angle are spring-action controlled. Simultaneous adjustments are made using the extendable-length brake lever conveniently located on the right side. Angle adjustment from 0° to 90° with an adjustable height of 35" to 47". Features a double-pedestal base design of heavy-gauge steel with rounded profile for superior stability. Warp-free white Melamine® tabletop. Base comes in white or black finish.

No.	Descrip	tion (Base, Siz	Weight	SRP	
▲ EN42-3	Black	31" x 42"	White	97 lbs.	\$1250.00 ea
▲ EN42-4	White	31" x 42"	White	97 lbs.	1250.00 ea
▲ EN48-3	Black	36" x 48"	White	109 lbs.	1275.00 ea
▲ EN48-4	White	36" x 48"	White	109 lbs.	1275.00 ea
▲ ENB-3	Black ba	se only	68 lbs.	1180.00 ea	
▲ ENB-4	White ba	se only		68 lbs.	1180.00 ea

Ensign





ALVIN® Workcenter

This adjustable table is a lower height version of our popular Ensign design. Table height ranges from 28½" to 44½" fully horizontal, enabling user to sit or stand at the keyboard. This table also goes from 0° to 81° incline for drafting or drawing. Base in white or black finish.

No.	Description (Base, Size, Top)			Weight	SRP
▲ SG42-3	Black	31" x 42"	White	92 lbs.	\$1365.00 ea
▲ SG42-4	White	31" x 42"	White	92 lbs.	1365.00 ea
▲ SG48-3	Black	36" x 48"	White	104 lbs.	1385.00 ea
▲ SG48-4	White	36" x 48"	White	104 lbs.	1385.00 ea
▲ SGB-3	Black ba	se only		63 lbs.	1295.00 ea
▲ SGB-4	White ba	se only		63 lbs.	1295.00 ea



5 Year Warranty

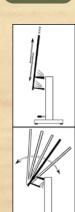
ALVIN® Elite

For the professional who demands a lot from a drafting table, but whose working space is limited. The white Melamine® tabletop is balanced by adjustable compensating springs. The incline and elevation movements are simultaneous. Angle adjusts from 0° to 85°. Height adjusts from 38" to 45" in horizontal position. It also features a rigid balanced metal frame and friction locking footrest for comfort.

No.	Descript	ion (Base, Size	e, Top)	Weight	SRP
▲ ET48-3	Black	36" x 48"	White	141 lbs.	\$1885.00 ea
▲ ET48-4	White	36" x 48"	White	141 lbs.	1885.00 ea
▲ ET60-3	Black	37½" x 60"	White	157 lbs.	1950.00 ea
▲ ET60-4	White	37½" x 60"	White	157 lbs.	1950.00 ea
▲ ET72-3	Black	37½" x 72"	White	166 lbs.	1995.00 ea
▲ ET72-4	White	37½" x 72"	White	166 lbs.	1995.00 ea
▲ ETB-3	Black bas	se only	100 lbs.	1795.00 ea	
▲ ETB-4	White ba	se only	100 lbs.	1795.00 ea	



5 Year Warranty





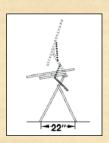
ALVIN® Integra

Stylish, tubular frame with quality construction make the Integra a perfect choice for home, office, or studio. Features include:

- Round 11/2" tubular steel base
- Height adjusts from 33" to 45" in the horizontal position
- Angle adjusts from 0° to 50°
- Built-in footrest crossbar with rubber tread
- Warp-free white Melamine® tabletop
- · Available in white or black powder coat finish

No.	Descrip	tion (Base, S	ize, Top)	Weight	SRP
NTA42-3	Black	30" x 42"	White	43 lbs.	\$180.00 ea
NTA42-4	White	30" x 42"	White	43 lbs.	180.00 ea
▲ NTA48-3	Black	36" x 48"	White	58 lbs.	215.00 ea
▲ NTA48-4	White	36" x 48"	White	58 lbs.	215.00 ea
NTAB-3	Black ba	ase only		17 lbs.	109.00 ea
NTAB-4	White ba	ase only		17 lbs.	109.00 ea







3 Year

ALVIN® Fold-A-Matic

Fold-A-Matic's ingenious design makes it one of the most versatile drafting tables ever made. The Fold-A-Matic offers these outstanding features:

- Angle adjusts from 0° to 90°
- Base goes from 34" to 47" when the tabletop is flat
- Folds to 4" width
- Warp-free white Melamine® tabletop
- Base is 1" square steel tubing
- · Base in white or black powder coat finish

Descrip	tion (Base, S	ize, Top)	Weight	SRP
Black	24" x 36"	White	38 lbs.	\$270.00 ea
White	24" x 36"	White	38 lbs.	270.00 ea
Black	31" x 42"	White	47 lbs.	300.00 ea
White	31" x 42"	White	47 lbs.	300.00 ea
Black ba	ise only		18 lbs.	215.00 ea
White ba	ase only		18 lbs.	215.00 ea
	Black White Black White Black ba	Black 24" x 36" White 24" x 36" Black 31" x 42"	Black 24" x 36" White White 24" x 36" White Black 31" x 42" White White 31" x 42" White Black base only	White 24" x 36" White 38 lbs. Black 31" x 42" White 47 lbs. White 31" x 42" White 47 lbs. Black base only 18 lbs.



SAFCO® PlanMaster Drafting Table

Provides the height and drawing angle adjustment of a traditional 4-post table at a fraction of the cost. The height adjusts from 27% to 35% with a convenient spring-assisted mechanism. Tabletop angle adjusts up to 50°. Heavy-duty steel base in black. Uses a 48" or 60" tabletop.

No.	Description	Weight	SRP
3957	Base only,		
	42 1/8 "w x 29 1/2 "h x 29 3/8" - 37 1/2"	67 lbs.	\$484.00 ea
▲ XB148	Top, 36" x 48"	41 lbs.	118.00 ea
▲ XB160	Top, 37½" x 60"	57 lbs.	189.00 ea



BIEFFE Studio Table

This nicely designed table features a collapsible base that folds flat for storage or moving. The spring-assisted lift mechanism ensures a balanced, level tabletop and hassle-free height adjustment. Base features heavy gauge, 1% diameter round tube construction and is available in two top sizes. Table height adjusts from 32" to 40" in the horizontal position, while angle of the tabletop adjusts from 0° and 90°. Features a black rubber-coated foot rest for comfort.

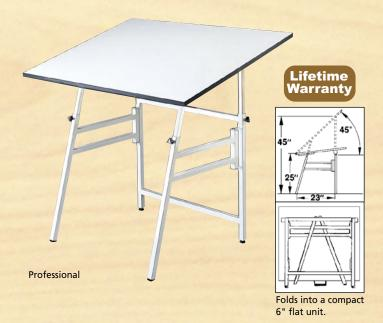
No.	Description (Base, Size, Top)			Weight	SRP
AF42-4	White	31" x 42"	White	51 lbs.	\$365.00 ea
▲ AF48-4	White	36" x 48"	White	63 lbs.	385.00 ea
AFB-4	White ba	se only	22 lbs.	289.00 ea	

ALVIN® Professional

Portable, versatile, and so durable that it carries a lifetime guarantee. The Professional offers these outstanding features:

- Angle adjustment from 0° to 45°
- Height adjusts from 29" to 45" in the horizontal position
- Folds quickly and easily to 4" width for portability
- Base is 1" square steel tubing
- · Non-skid self-leveling feet
- Warp-free white Melamine® tabletop
- · Base in white or black powder coat finish

	No.	Descript	tion (Base, S	Size, Top)	Weight	SRP
	MODEL X-3-XB	Black	24" x 36"	White	41 lbs.	\$245.00 ea
	MODEL X-4-XB	White	24" x 36"	White	41 lbs.	245.00 ea
	MODEL XI-3-XB	Black	31" x 42"	White	50 lbs.	270.00 ea
	MODEL XI-4-XB	White	31" x 42"	White	50 lbs.	270.00 ea
	MODEL XII-3-XB	Black	36" x 48"	White	64 lbs.	305.00 ea
\blacktriangle	MODEL XII-4-XB	White	36" x 48"	White	64 lbs.	305.00 ea
	SB-3	Sm blk b	ase for Mode	ls X and XI	21 lbs.	185.00 ea
	SB-4	Sm wht b	pase for Mode	els X and XI	21 lbs.	185.00 ea
	XB-3	Lg blk ba	se for Model	XII	23 lbs.	199.00 ea
	XB-4	Lg wht ba	ase for Mode	I XII	23 lbs.	199.00 ea





Premium quality, heavy gauge 1¾" diameter round tubular construction makes the Vista a real value. The table can be fitted with either a 31" x 42" or a 36" x 48" tabletop. The tabletop adjusts from 0° to 90° and the base comes in an eye appealing gray finish. Height adjustment of tabletop is from 30" to 40" in the horizontal position.

No.	Descrip	tion (Base, Si	ze, Top)	Weight	SRP
VT42	Gray	31" x 42"	White	66 lbs.	\$220.00 ea
▲ VT48	Gray	36" x 48"	White	78 lbs.	245.00 ea
VTB	Gray ba	se only		37 lbs.	139.00 ea



ALVIN® Reflex Table

Perfect in home or hospital for close-up work and wheelchair applications, the front of this table is designed with a 10% deep x 25" wide half circle radius cut out for easy accessibility. The 30" x 40" tabletop has 7% of table surface on each side of the cut out. Scratch-resistant Melamine tabletop and a raised black PVC edge to keep items on the table. The table base is constructed of 11% diameter steel tubing providing 33" side to side and 28% front to rear to fit wheelchairs. Unextended leg height is 24". Easy-grip knobs adjust telescoping legs up to 44" high, and angles, 0° to 45°. Folds flat for storage. Overall size of folded table without tabletop is 25" x 31". Some assembly required. Shipped UPS.

No.	Descrip	tion (Base, Siz	e, Top)	Weight	SRP
REFLEX	White	30" x 40"	White	56 lbs.	\$495.00 ea



Tables

SMI 4-Post Table

A very rugged table constructed of solid oak. It comes either unfinished, ready to stain or paint the color of your choice, or finished, coated with four coats of furniture grade lacquer finish. The table is furnished with a smooth dust cover to protect the contents of the drawer. The top is white Melamine®. Top adjusting rods provide infinite tabletop angle adjustment. All tables come with locking tool drawer with inside dimensions of 1834"d x 51/2"w x 21/4"h.

No.	Description	Weight	SRP
Unfinished			
U2436-30A*	30" high base w/24" x 36" top	65 lbs.	\$436.00 ea
U3042-30A*	30" high base w/30" x 42" top	77 lbs.	463.00 ea
▲ U3648-37A	37" high base w/36" x 48" top	95 lbs.	698.00 ea
▲ U3660-37A	37" high base w/36" x 60" top	157 lbs.	757.00 ea
Finished - Natura	l Oak		
F2436-30A*	30" high base w/24" x 36" top	65 lbs.	458.00 ea
F3042-30A*	30" high base w/30" x 42" top	77 lbs.	485.00 ea
▲ F3648-37A	37" high base w/36" x 48" top	95 lbs.	719.00 ea
▲ F3660-37A	37" high base w/36" x 60" top	157 lbs.	779.00 ea

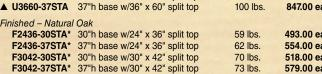


SMI Split Table

Made of solid oak using thru-bolt construction for rock-solid stability. It comes either unfinished, ready to stain or paint the color of your choice, or finished, coated with four coats of furniture grade lacquer finish. The top is white Melamine® and comes with an oak pencil rail. Top adjusting rods provide infinite tabletop angle adjustment except the tables with 24" x 36" split top boards, which come with a 10-position ratchet adjustment. The top surface is 12" wide on the stationary portion with a tilting surface of either 24" x 24", 30" x 30", or 36" x 36", available in 30" or 37" heights. All tables come with a locking tool drawer with inside dimensions of 1834"d x 51/2"w x 21/4"h.

No.	Description	Weight	SRP
Unfinished			
U2436-30STA*	30"h base w/24" x 36" split top	59 lbs.	\$472.00 ea
U2436-37STA*	37"h base w/24" x 36" split top	62 lbs.	533.00 ea
U3042-30STA*	30"h base w/30" x 42" split top	70 lbs.	496.00 ea
U3042-37STA*	37"h base w/30" x 42" split top	73 lbs.	558.00 ea
▲ U3648-37STA	37"h base w/36" x 48" split top	90 lbs.	779.00 ea
▲ U3660-37STA	37"h base w/36" x 60" split top	100 lbs.	847.00 ea
Finished - Natural	Oak		
F2436-30STA*	30"h base w/24" x 36" split top	59 lbs.	493.00 ea
F2436-37STA*	37"h base w/24" x 36" split top	62 lbs.	554.00 ea
F3042-30STA*	30"h base w/30" x 42" split top	70 lbs.	518.00 ea
F3042-37STA*	37"h base w/30" x 42" split top	73 lbs.	579.00 ea

^{*} Ship UPS or Truck



SMI Oak Computer Table


Constructed of solid oak and assembled with thru-bolt construction for rock solid stability. Table models 3042-CT1 and 3048-CT1 are fitted with a CPU storage unit that has a locking tool drawer. Models 3042-CTK and 3048-CTK have no tool drawer. CPU storage has 3 holes strategically located for air circulation and cable management. Tables come standard with an adjustable monitor arm and pull out keyboard tray that is fitted with metal ball bearing slides. Tables are finished with four coats of clear furniture grade lacquer. Tops are white fibersin core. Overall top size: 30" x 30", tilting with pencil rail and either 12" x 30" or 18" x 30" fixed. Overall sizes: 30" x 42" x 3934" high or 30" x 48" x 3934" high. Models 3042-CT1 and 3048-CT1 ship assembled, 1 per pallet. Models 3042-CTK and 3042-CTK are shipped k/d.

No. ▲ 3042-CT1	Description Complete Table, 39¾" high	Weight	SRP
	w/30" x 30" and 12" x 30" tops	225 lbs.	\$1246.00 ea
▲ 3048-CT1 New	Complete Table, 39¾" high w/30" x 30" and 18" x 30" tops	235 lbs.	1246.00 ea
3042-CTK* New	Complete Table, 39¾" high	100 lbs	000 00
	w/30" x 30" and 12" x 30" tops	100 lbs.	929.00 ea
3048-CTK* New	Complete Table, 39¾" high w/30" x 30" and 18" x 30" tops	105 lbs.	929.00 ea

^{*} Ship UPS or Truck

▲ Oversized item, shipped by truck.











Beautiful Birch Flat Files are made from birch veneers. They come unfinished, ready to stain, paint the color of your choice, or finish as you prefer. No particleboard used. Drawers are constructed exactly like the premium Oak Flat File drawers. Standard drawer pulls are almond colored plastic. White or black plastic drawer pulls are available upon request. Birch Files are excellent for price conscious buyers who demand quality construction. Available in three and five drawer units. Bookshelf units can be added for a more efficient and versatile use of work area.

No.	Description	Weight	SRP
▲ 1824-5DB	5 Drawer Unit, 165/8"h x 28"w x 213/4"d	69 lbs.	\$473.00 ea
▲ 1824-CB	Cap, 3/4"h x 28"w x 213/4"d	13 lbs.	129.00 ea
▲ 1824-FBH	Flush Base, 31/4"h x 273/4"w x 191/2"d	9 lbs.	119.00 ea
▲ 1824-SB	Bookshelf, 165%"h x 28"w x 21"d	47 lbs. No	2w 255.00 ea
▲ 2436-3DB	3 Drawer Unit, 101/2"h x 40"w x 273/4"d	70 lbs.	446.00 ea
▲ 2436-5DB	5 Drawer Unit, 165/8"h x 40"w x 273/4"d	107 lbs.	664.00 ea
▲ 2436-CB	Cap, 3/4"h x 40"w x 273/4"d	22 lbs.	192.00 ea
▲ 2436-FBH	Flush Base, 31/4"h x 393/4"w x 251/2"d	12 lbs.	153.00 ea
▲ 2436-SB	Bookshelf, 165/8"h x 40"w x 27"d	72 lbs. No	2w 361.00 ea
▲ 3042-3DB	3 Drawer Unit, 101/2"h x 46"w x 333/4"d	88 lbs.	481.00 ea
▲ 3042-5DB	5 Drawer Unit, 165/8"h x 46"w x 333/4"d	134 lbs.	706.00 ea
▲ 3042-CB	Cap, 3/4"h x 46"w x 33¾"d	29 lbs.	205.00 ea
▲ 3042-FBH	Flush Base, 31/4"h x 453/4"w x 311/2"d	15 lbs.	169.00 ea
▲ 3042-SB	Bookshelf, 165/8"h x 46"w x 33"d	91 lbs. No	388.00 ea
▲ 3648-3DB	3 Drawer Unit, 111/8"h x 52"w x 393/4"d	109 lbs.	629.00 ea
▲ 3648-5DB	5 Drawer Unit, 175/8"h x 52"w x 393/4"d	168 lbs.	849.00 ea
▲ 3648-CB	Cap, 3/4"h x 52"w x 39¾"d	38 lbs.	324.00 ea
▲ 3648-FBH	Flush Base, 31/4"h x 513/4"w x 371/2"d	17 lbs.	234.00 ea

SMI Oak Taborets

It's easy to keep these natural oak taborets next to you for maximum convenience with their heavy-duty dual-wheel casters and manageable size. Constructed with the highest quality oak and oak veneers, all drawers are made with superior drawer material, and smooth, two-sided tempered hardboard bottoms. Drawers slide smoothly on oak drawer guides and are fitted with solid brass pulls. Taborets are finished with multiple coats of furniture-grade lacquer. Solid oak raised edges on the top are 1/2" high to help control equipment and supplies. Available in four styles. 3-Drawer style has three shallow drawers and an adjustable shelf. 5-Drawer has three shallow drawers (1¾"), one deeper (4½") and one extra deep (7½"). 5-Drawer is also available with vertical side storage area. 7-Drawer style is the taller version with three shallow drawers (1¾"), three deeper (3½") and one extra deep (7½").

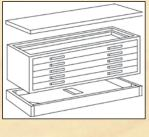
No.	Description	Weight	SRP
TB300*	3-Drawer, 271/2"h x 175/8"w x 173/8"d	51 lbs.	\$384.00 ea
TB500*	5-Drawer, 271/2"h x 175%"w x 17%"d	60 lbs.	474.00 ea
TB550*	5-Drawer with slots,		
	27½"h x 265%"w x 173%"d	74 lbs.	546.00 ea
TB700*	7-Drawer, 351/2"h x 175/8"w x 171/8"d	90 lbs. No	ew 694.00 ea
* Ship UPS			

▲ Oversized item, shipped by truck.

SMI items are drop shipped from the manufacturer.

Special freight terms apply. Please inquire.

Allow 4 to 6 weeks for delivery.





SMI Oak Flat Files

All units are constructed of solid oak and oak veneers. Drawer sides are made from the highest quality solid wood drawer material. Drawer bottoms are tempered, smooth, two-sided hardboard. Drawer fronts are solid oak, bull-nosed on all four sides and fitted with solid brass architectural drawer pulls. All units are stackable and are made in three standard sizes for papers up to 24" x 36", 30" x 42", and 36" x 48". Available in Natural Oak or Medium Oak finish.

	No.	Description	Weight	SRP
	Medium Oak	c Finish		
	2436-5D	5 Drawer Unit, 165/8"h x 40"w x 273/4"d	107 lbs.	\$841.00 ea
	2436-C	Cap, 1"h x 41%"w x 27%"d	19 lbs.	236.00 ea
•	2436-FB	Flush Base, 31/4"h x 393/4"w x 251/2"d	13 lbs.	226.00 ea
•	3042-5D	5 Drawer Unit, 165/8"h x 46"w x 333/4"d	132 lbs.	912.00 ea
	3042-C	Cap, 1"h x 47%"w x 33%"d	26 lbs.	304.00 ea
•	3042-FB	Flush Base, 31/4"h x 453/4"w x 311/2"d	17 lbs.	249.00 ea
•	3648-5D	5 Drawer Unit, 17%"h x 52"w x 39¾"d	167 lbs.	1184.00 ea
•	3648-C	Cap, 1"h x 53%"w x 39%"d	34 lbs.	359.00 ea
•	3648-FB	Flush Base, 31/4"h x 513/4"w x 371/2"d	19 lbs.	279.00 ea
	Natural Oak	Finish		
•	2436-5DNO	5 Drawer Unit, 165/8"h x 40"w x 273/4"d	107 lbs.	826.00 ea
	2436-CNO	Cap, 1"h x 415%"w x 277%"d	19 lbs.	226.00 ea
•	2436-FBNO	Flush Base, 31/4"h x 393/4"w x 251/2"d	13 lbs.	216.00 ea
•	3042-5DNO	5 Drawer Unit, 16%"h x 46"w x 33¾"d	132 lbs.	897.00 ea
•	3042-CNO	Cap, 1"h x 475/8"w x 337/8"d	26 lbs.	294.00 ea
•	3042-FBNO	Flush Base, 31/4"h x 453/4"w x 311/2"d	17 lbs.	239.00 ea
•	3648-5DNO	5 Drawer Unit, 17%"h x 52"w x 39¾"d	167 lbs.	1169.00 ea
•	3648-CNO	Cap, 1"h x 535%"w x 397%"d	34 lbs.	349.00 ea
•	3648-FBNO	Flush Base, 31/4"h x 513/4"w x 371/2"d	19 lbs.	269.00 ea










Drawing Boards, Trays



ALVIN® Drawing Boards/Tabletops

DB Boards – Unfinished natural wood veneer surfaces, metal side edges. Solid-core construction.

LB Boards – Ultra light boards, unfinished wood veneer surfaces, aluminum side edges, hollow honeycomb interior. Solid wood edges and center cross frame for strength and rigidity.

VB Boards – Unfinished natural wood veneer surfaces, woodgrain vinyl edges all around. Solid-core construction.

XB Boards – Smooth, satin-finish, white Melamine® surfaces, black vinyl edges. Solid core construction.

SBR Boards – Shaped boards allow you to sit closer to your work. White Melamine® on one side, cherry woodgrain Melamine® on the other. Rounded corners. Solid core construction. Suitable for use with WorkMaster, WorkMaster Jr., Onyx, Opal, Professional, and Vista tables.

WBR Boards – Rounded corners, smooth, Melamine® surfaces, cherry woodgrain one side, white on the other, black vinyl edges. Solid core construction. 3/4" radius.

WB Boards – Square corners, smooth walnut woodgrain Melamine® surfaces, black vinyl edges. Solid core construction.

XBR Boards (not shown) – Rounded corners, smooth, satin-finish, white Melamine® surfaces, black vinyl edges. Solid core construction. 3/4" radius.

DB Series	Size	SRP
DB111	12" x 17"	\$21.50 ea
DB112	16" x 21"	26.00 ea
DB114	18" x 24"	32.00 ea
DB116	20" x 26"	39.00 ea
DB117	23" x 31"	70.00 ea
DB118	24" x 36"	86.00 ea
DB142	31" x 42"	109.00 ea
LB Series	Size	
LB112	16" x 21"	\$23.00 ea
LB114	18" x 24"	28.00 ea
LB116	20" x 26"	34.00 ea
LB117	23" x 31"	42.00 ea
LB118	24" x 36"	49.00 ea
VB Series	Size	
VB118	24" x 36"	\$80.00 ea
VB142	31" x 42"	98.00 ea
XB Series	Size	
XB110	15" x 20"	\$15.00 ea
XB112	16" x 21"	21.50 ea
XB114	18" x 24"	26.00 ea
XB116	20" x 26"	31.00 ea
XB117	23" x 31"	59.00 ea
XB118	24" x 36"	67.00 ea
XB130	30" x 42"	80.00 ea
XB142	31" x 42"	93.00 ea
▲ XB148	36" x 48"	118.00 ea
▲ XB160	37½" x 60"	189.00 ea
▲ XB172	37½" x 72"	235.00 ea
SBR Series	Size	
SBR142	30" x 42"	\$105.00 ea
▲ SBR148	36" x 48"	154.00 ea
WBR Series	Size	
WBR118	24" x 36"	\$80.00 ea
WBR142	30" x 42"	105.00 ea
WB Series	Size	
WB142	31" x 42"	\$103.00 ea
▲ WB148	36" x 48"	137.00 ea
XBR Series	Size	
XBR114	18" x 24"	\$31.00 ea
		, ou

▲ Oversized item, shipped by truck.



ALVIN® Drawing Table Caddy

Helps keep the drawing table organized. Special compartments for technical pens, rulers, pens, markers, and other everyday small drawing accessories. Can be installed on either the left or right side of table. Attaches easily to any top which accepts wood screws. Dimensions: 31½" long x 6" wide.

No.	Color	SRP
TT499-1	White	\$27.50 ea
TT499-2	Black	27.50 ea



ALVIN® Drawing Table Storage Trays

Durable molded ABS plastic trays with translucent removable covers. Each tray has five assorted compartments for convenient storage. Fits tabletops 26" deep or larger. Can be attached to either left or right side of ½" to 1" thick wood or particleboard tabletop. Hardware and template included. Dimensions: 26"I x 4"w x 1¼"d each.

Sold as a set of two.

No. Color SRP TT399-2 Black, set of 2 \$34.95 pr



ALVIN® Instrument Trays

White high-impact plastic, mounts easily to front of tabletop to keep tools and instruments readily available. Mounting screws included.

No	Length	Fits Board Size	SRP
PT722	22"	24" x 36"	\$11.95 ea
PT730	30"	24" x 36"	13.95 ea
PT736	36"	31" x 42"	15.50 ea
PT742	42"	36" x 48"	17.95 ea
PT748	48"	37½" x 60"	20.95 ea




ALVIN® Metal Pencil Ledge

These strong metal pencil ledges attach to the front edge of any tabletop to keep pencils, pens, and other instruments from rolling off. A quick release adjustment system allows for elevated or flush positioning. Powder-coated black finish.

No.	Length	SRP
MPL28	28"	\$7.00 ea
MPL44	44"	9.00 ea

Vyco, Amodex



VBC44 and VBC77 offer two usable surfaces to match any decor.

VBC44 - No-glare green/rich cream color

VBC55 - Translucent

VBC77 - Elegant pearl gray/soft matte white

ALVIN® VYCO-STRIP Double-Sided Tape

No. Size SRP 2400-B 1" x 36 yds. \$13.50 ea 2400-C 1" x 25 ft. 5.25 ea



ALVIN® VYCO Board Cover

Durable, versatile, easy-to-install, 5-ply, VYCO vinyl board cover is manufactured specifically for the protection of heavily used surfaces.

- The perfect, smooth, stain-resistant working surface for all drawing boards, tables, desks, filing cabinets, counter tops, and shelving.
- Compass points, tacks, and hard pencil impressions will not mar VYCO-protected surfaces – self-sealing surface recovers almost immediately.
- The translucent VBC55 is ideal for use with lightboxes or protecting fine wood and glass-topped furniture. Also useful over graph paper.
- Preserves and protects expensive furniture against mars, scars, cuts, dents, and prolongs the life of new boards.
- · Will not deteriorate, discolor, or crack.
- · Easy to clean with a damp cloth or sponge.
- Easy to install VYCO board cover cuts to size easily with ordinary scissors, then attaches with double-sided tape.



Green/Cream 10-Yard Rolls

VBC44/31

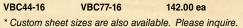


VBC77/31

SRP

\$345.00 rl

VBC44/36	VBC77/36	375.00 rl	
VBC44/37	VBC77/37	395.00 rl	
VBC44/42	VBC77/42	429.00 rl	
VBC44/43	VBC77/43	449.00 rl	
VBC44/48	VBC77/48	485.00 rl	
VBC44/60	VBC77/60	655.00 rl	
Pre-Cut She	ooto*		
VBC44-1	VBC77-1	\$24.50 ea	
VBC44-2	VBC77-2	27.00 ea	
VBC44-3	VBC77-3	33.00 ea	
VBC44-4	VBC77-4	37.00 ea	
VBC44-4A	New VBC77-4A New	44.00 ea	
VBC44-5	VBC77-5	48.00 ea	
VBC44-6	VBC77-6	61.00 ea	
VBC44-8	VBC77-8	76.00 ea	
VBC44-10	VBC77-10	87.00 ea	
VBC44-13	VBC77-13	102.00 ea	
VBC44-14	VBC77-14	122.00 ea	
VRC44-15	VBC77-15	64 00 ea	







Translucent	SRP	Size	Weight
		31"	28 lbs.
VBC55/36	\$460.00 rl	36"	34 lbs.
VBC55/37	495.00 rl	371/2"	35 lbs.
VBC55/42	549.00 rl	42"	37 lbs.
VBC55/43	565.00 rl	431/2"	38 lbs.
		48"	43 lbs.
		60"	55 lbs.
VBC55-1	\$30.00 ea	18" x 24"	2 lbs.
VBC55-2	32.00 ea	20" x 26"	2 lbs.
VBC55-3	39.00 ea	23" x 31"	3 lbs.
VBC55-4	45.00 ea	24" x 36"	3 lbs.
VBC55-4A	<i>lew</i> 55.00 ea	28" x 42"	4 lbs.
VBC55-5	59.00 ea	31" x 42"	4 lbs.
VBC55-6	74.00 ea	36" x 48"	5 lbs.
VBC55-8	95.00 ea	37½" x 60"	6 lbs.
VBC55-10	109.00 ea	37½" x 72"	7 lbs.
		43½" x 72"	8 lbs.
		43½" x 84"	9 lbs.
		37½" x 48"	4 lbs.
		48" x 96"	10 lbs.

Interfered or Interf

amodex® CLEANS VYCO

AMODEX Ink and Stain Remover

Use this specially formulated cleaner to remove deep-down dirt, grease, and stains from VYCO board covers. Works on all kinds of inks and is recommended by Sanford to remove marks from Sharpie® and Expo® markers. Also cleans oils, grease, and food stains.

Amodex works on all kinds of surfaces including plastics, linoleum, clothing, carpeting, furniture, DVDs, and CDs.

Use an ordinary dusting brush to wipe away surface dirt, then wash with Amodex and a damp sponge. Unique, non-toxic cream formula is available in convenient 1-oz., .5-oz. travel, and 4-oz. economy size.

No.	Description	SRP
BP101	1 oz.	\$6.99 ea
10021	½ oz.	7.00 ea
104	4 oz.	12.50 ea





BP101



Drawing Boards



ALVIN® PXB Portable Parallel Straightedge Board

Alvin's PXB boards provide the convenience of a studio work surface in a compact, portable unit. Each PXB is made from a smooth, warp-free white Melamine® laminated board and is equipped with a convenient carrying handle, non-slip tractor feet designed to grip the table edge at the perfect drawing angle, foldaway legs, and an acrylic straightedge whose height can accommodate material thicknesses up to 3/16". Shipped fully assembled.

Features include:

- Precision-made aluminum straightedge with rubberized grip eliminates the need for a T-square and includes
 an inking edge for clean, smudge-free results with pens, pencils, and markers. Underwire system keeps the
 blade parallel no matter where it is moved. Metal side brackets accommodate material thicknesses up to
 3/16" beneath. Twin braking system locks blade securely in any position.
- Non-slip rubber "Grip-Track" feet on the underside of the board allow the PXB to overhang the table edge at the perfect drawing angle bringing the work surface closer to you.
- Foldaway back legs with rubber feet are unbreakable and enable you to use the board in either the flat or angled position.
- Warp-free white Melamine® laminated board offers a smooth drawing surface that wipes clean with a damp cloth.
- clean with a damp cloth.Comfortable carrying handle for portability.
- Compact for out of the way storage.

No.	Size	Shipping Wt.	SRP
PXB21	16" x 21"	8 lbs.	\$96.00 ea
PXB24	18" x 24"	10 lbs.	102.00 ea
PXB26	20" x 26"	12 lbs.	106.00 ea
PXB31	23" x 31"	15 lbs.	128.00 ea
PXB36	24" x 36"	20 lbs.	139.00 ea
PYR42	30" x 42"	26 lhs	169 00 ea



ALVIN® Deluxe Board with Straightedge

Durable Phenolic blade keeps parallel by gliding up and down on guide wires. Nylon bearings under straightedge assure smooth running action. Features include an elevated acrylic inking edge for smudge-free results, a twin braking system to lock straightedge securely in any position, rubber grip tracks that allow board to overhang a table edge for a comfortable working angle, and foldaway legs with non-slip rubber feet. Portable, with convenient carry handle, the 30" x 42" size includes a second handle mounted in the middle of the back for extra convenience. Compact design is fully assembled and ready to use. VYCO VBC77 gray/white vinyl board cover included for a soft, protective work surface. Precision made in the USA.



Alvin's PLB boards provide all the features of the PXB boards but in a lightweight, easy-to-carry version. Made from lightweight LB series boards that have unfinished wood veneer surfaces top and bottom, aluminum side edges and hollow honeycomb interior. Solid wood edges and center cross frames

No. Size Shipping Wt. SRP
PLB24 18" x 24" 4 lbs. \$102.00 ea

provide strength and rigidity and are strategically

placed to support the handle and legs.

PLB26 20" x 26" 4.9 lbs. 106.00 ea PLB36 24" x 36" 5.4 lbs. 139.00 ea



PXB Portfolios

Designed to carry Alvin PXB and PLB Drawing Boards but versatile enough for any number of other carrying functions. Roomy enough for carrying extra project supplies and pads. Extendable length handles serve as shoulder straps with a third handle for extra control. Side zippers and Velcro® fasteners at top for easy access. Constructed of durable nylon with a 7½" x 9" outside pocket and 1½" reinforced gusset along the bottom.

	Content		
No.	Dimens.	Fits	SRP
SPX1621	16" x 21"	PXB21	\$22.95 ea
SPX1824	18" x 24"	PXB24, PLB24	27.95 ea
SPX2026	20" x 26"	PXB26, PLB26	32.95 ea
SPX2331	23" x 31"	PXB31	38.95 ea
SPX2436	24" x 36"	PXB36, PLB36	45.95 ea
SPX3042	30" x 42"	PXB42	63.95 ea



Nylon-covered Stainless Steel Wire

 No.
 Size
 SRP


 NCSS-A
 100-ft. roll
 \$24.00 rl

Nylon-coated Copper Cord

 No.
 Size
 SRP

 CCSC-A
 100-ft. roll
 \$66.00 rl

Drafting Machines, Parts



ALVIN® Track Drafting Machines

Smooth and effortless tracking is accomplished by 14 uniquely designed flat face bearing rollers strategically placed for precise vertical and horizontal movement at any board angle. A comfortably designed palm rest and thumb release allows easy rotation of the protractor head with convenient 15° auto index settings and intermediate lockable fine line adjustment. The 360° protractor head with built-in magnifier is divided into single degrees with five-minute double vernier permitting angular accuracy to 1/12 of a degree. A double action hinge system allows the head and scales to be tilted vertically from the board surface for a clear working view and also allows the head to sit flat on the board compensating for any board irregularities. A floating head mechanism positions the protractor above the surface to protect against accidental smearing or tearing of drawing media. An exclusive feature is the positive double shoe braking system with dual-lever fingertip operation precisely controlling and locking both horizontal and vertical movement, thus always ensuring complete straight lines. Additional features include a onetouch lever to install or dismount the vertical track and an adjustable vertical track support roller to accommodate both varying board depths and thicknesses. Each machine comes with a full protective plastic dust cover large enough for both machine and drawing surface.

No.	Fits Board Size	Shipping Weight	SRP
BDM42	31" x 42"	18 lbs.	\$1195.00 ea
BDM48	36" x 48"	20 lbs.	1250.00 ea
BDM60	37½" x 60"	22 lbs.	1295.00 ea
BDM72	37½" x 72"	241/2 lbs.	1350.00 ea

Note: Only VAM series scales will fit BDM machines. Scales sold separately.

VAM Series



VAP Series



End View



Non-smudging raised scale design

ALVIN® VAM Series Scales for BDM Drafting Machines

Scales feature an aluminum center core and a clear acrylic edge.

ALVIN® VAP Series Universal Drafting Machine Scales

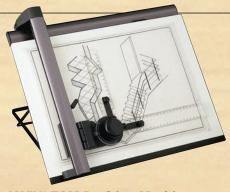
Scales feature an aluminum center core and a clear acrylic edge. Scales fit all VEMCO drafting machines. The brass bushing universal chucks accommodate most other drafting machines. Inch and foot scales available in 12" and 18" lengths.

			Graduations (both sizes) First Side;		
No.	No.	Size	Second Side	Divisions	SRP
VAM Series	VAP Series				
VAM-1-12	VAP-1-12	12"	Full size to 1/16"; half size to 1/16"	Full	\$69.00 ea
VAM-1-18	VAP-1-18	18"	half size to 1/16"		89.00 ea
VAM-7-12	VAP-7-12	12"	ſ 1/8" = 1':	Open	69.00 ea
VAM-7-18	VAP-7-18	18"	{ 1/8" = 1'; 1/8" = 1'		89.00 ea
VAM-11-12	VAP-11-12	12"	f 1" & 1/2" - 1'·	Open	69.00 ea
VAM-11-18	VAP-11-18	18"	{ 1" & ½" = 1'; ¼" & ½" = 1'	Open	89.00 ea
VAM-13-12	VAP-13-12	12"	Full size to 1/32"; full size 1/50"	Full	69.00 ea
VAM-13-18	VAP-13-18	18"	full size 1/50"		89.00 ea

PXB and **PLB** Repair Parts

1 /10	and I LD hepan I ares	
No.	Description	SRP
PXP	Repair kit contains wire,	
	spring, metal side brackets, top	C1E 00 at
	adjustment knobs, and screws	\$15.00 st
BX21	21" straightedge blade for PXB21	25.00 ea
BX24	24" straightedge blade for PXB24	
	and PLB24	28.00 ea
BX26	26" straightedge blade for PXB26	
	and PLB26	30.00 ea
BX31	31" straightedge blade for PXB31	34.00 ea
BX36	36" straightedge blade for PXB36	
	and PLB36	37.00 ea
BX42	42" straightedge blade for PXB42	40.00 ea
BX-2	Metal side brackets, set of 2	9.00 st
KN6	Top adjustment knobs, set of 6	7.00 pk
PHX	Plastic carrying handle	7.00 ea
TF2	Rubber grip track, set of 2	7.00 st
BX-SM	Legs for PXB21, 24 and 26 and	
	PLB24 and 26, set of 2	10.00 st
BX-LG	Legs for PXB31, 36 and 42 and	
	PLB36, set of 2	10.00 st





ALVIN® TOM Drafting Machine

Track-type drafting machine complete with drawing board that features a modern and compact, precision design. Functional drawing board with precision ball bearing, vertical sliding track drafting system, and break lever on vertical sliding track offers three positions. 150° double-hinged drawing head with two sets of plexiglas scales included, one set metric, the other is in full and half inch graduations. Complete system weighs 20 lbs. with a work surface area of 19½"h x 22"w. Adjustable stand allows board angle at 0°, 20°, and 45°. Can be used along with CAD furniture set up. Carrying case protects parallel straightedge and provides convenient portability. Shipping weight 22 lbs.

No. TOM SRP \$975.00 ea

Straightedges











ALVIN® Paral-Liner Mobile Parallel Straightedge

Rigid phenolic construction with a black satin finish. Mobile straightedge affords frictionless operation through the floating action of the nylon rollers mounted on the blade. The rollers retract at a touch, securing the blade for accurate drawing. Acrylic edges are elevated to prevent ink smears and steel ball-bearing pulleys provide smooth movement. Comes with all mounting hardware and installation instructions.

No.	Length	SRP
1101-30	30"	\$139.00 ea
1101-36	36"	146.00 ea
1101-42	42"	159.00 ea
1101-48	48"	167.00 ea
1101-60	60"	189.00 ea

ALVIN® Paral-Liner Delux Mobile Parallel Straightedge

Deluxe version of the popular Paral-Liner Series, with an integral comfort grip bar to control straightedge movement. The brushed aluminum surface resists perspiration stains and corrosion, and provides a convenient pencil ledge as well. The "floating" roller movement allows the draftsman to move the straightedge with minimal effort and then lock it in place.

No.	Length	SRP
2201-36	36"	\$162.00 ea
2201-42	42"	175.00 ea
2201-48	48"	185.00 ea
2201-60	60"	209.00 ea

ALVIN® Guide-Line Acrylic Parallel Straightedge

An affordable acrylic straightedge that features an elevated ruling edge for smudge-free inking. Smooth operation is provided by self-lubricating pulleys. The dual-function tunnel cap serves as a finger grip and cable channel.

No.	Length	SRP
1102-30	30"	\$60.00 ea
1102-36	36"	65.00 ea
1102-42	42"	74.00 ea
1102-48	48"	84.00 ea

MAYLINE® Mobile Parallel Ruling Straightedges

Perfect for engineering and construction applications. Every Mayline parallel ruling straightedge begins with a durable, black phenolic laminate base where we inset a transparent blade for see-through registration and fine line quality. For those who work with a variety of surfaces, we designed a straightedge with retractile ball-bearing rollers of metal or Delrin built right into its base. They literally float over any surface whether it's paper or film. The rollers come in chrome-plated brass or plastic. We recommend the plastic rollers for use with drafting films. Above-board mounting hardware included.

No.	Length	SRP	No.	Length	SRP
With Metal	Rollers		With Delrin	Plastic Roller	S
7261A	36"	\$188.00 ea	D7261A	36"	\$184.00 ea
7262A	42"	198.00 ea	D7262A	42"	194.00 ea
7263A	48"	209.00 ea	D7263A	48"	205.00 ea
7265A	60"	272.00 ea	D7265A	60"	247.00 ea
With Metal	Rollers, E-Z G	rip Cap	With Delrin	Plastic Roller	s, E-Z Grip Cap
7272A	42"	255.00 ea	D7272A	42"	261.00 ea
7273A	48"	291.00 ea	D7273A	48"	293.00 ea

MAYLINE®

Mobile Parallel Ruling Straightedges with Armoredge

These models have the same features as all of our other Mayline® straightedges. The Armoredge is a nearly invisible protective strip of 8 mil stainless steel that is applied to the leading edge of the Mayline® straightedge to resists nicks and dents from drawing tools.

No.	Length	SRP
With Delrin P	Plastic Rollers	
D7261ASE	36"	\$282.00 ea
D7262ASE	42"	293.00 ea
D7263ASE	48"	303.00 ea
D7265ASE	60"	356.00 ea



ALVIN® Mobile Organizers

Reasonably priced mobile organizers that can simplify your storage needs. Perfect for home, studio, office, or shop use. Unit is built with a strong black metal body frame, holding five rigid plastic drawers, 16"l x 11½"w x 3½"d. Top of unit is made from pressed wood with PVC laminate surface and edge trim. Unit is equipped with four hooded casters, two of which are locking. Shipped fully assembled. Overall dimensions with casters: 13¾"w x 17¼"d x 25½"h. Shipping weight: 25 lbs.

No.	Description	SRP
TAB33	White	\$139.00 ea
TAB33-BK	Black	139.00 ea



EARLY CHILDHOOD Mobile Organizers

Multi-purpose organizer with brightly colored drawers, drawer sized 13½" x 9½" x 2¾". Drawers feature metal pulls with label slots. Glides easily into narrow spaces on four casters, two locking. Tubular metal frame and metal top shelf. Easy to assemble, tools and instructions included.

No.	Description	SRP
ECR009	10-Drawer	\$89.00 ea
ECR011	20-Drawer	146.00 ea
ECR0261	12-Drawer	114.00 ea





ALVIN® Rover Mobile Taboret

A compact organizer ingeniously designed to bring order to the work area of professionals. Features pivoting utensil drawers (9½"w 11"l x 1½"deep, inside dimension) and multiple shelves, some of which can be removed to create a deep-well storage space for holding rolls of paper, tubes, and other long items in an upright position. Made of practically indestructible ABS plastic, the Rover taboret holds an incredible 500 pounds. Five hooded casters (four non-locking and one locking) assure stability and smooth mobility. Shipped fully assembled. Overall dimensions with casters: 29"h x 17"w x 16"d.

		Shipping	
No.	Color	Weight	SRP
TAB77-BK	Black	27 lbs.	\$495.00 ea
TAB77-WH	White	27 lbs.	495.00 ea



CROPPER HOPPER Mobile Storage Carts

These rolling carts are ideal for storing large and small tools, embellishments, punches, stamps, paper, and more. The chrome frame and locking swivel casters are sturdy and stylish combined with the smoke-colored drawers. In the various drawer configurations, the regular depth drawers measure 2%"h x 10½"w x 14½"d and the large, deep drawers measure 51%"h x 10½"w x 14½"d.

No.	Description	SRP
34005	6-Drawer	\$69.95 ea
34006	3-Drawer	59.95 ea
34007	10-Drawer	69.95 ea

Flat Files

MAYLINE® C-FILES

Self-contained steel files have integrated caps and can be bolted together for stacking. Drawers have front metal plan depressor and rearhood to keep documents flat and orderly. The drawer fronts are a double-wall construction. Whether the need is for active or archival storage of drawings, C-Files are perfect for the requirement and structurally provide the greatest protection of any plan file on the market. Available in Black, Sand, White, or Gray. Other colors available for special order. Please note that these are not stock items. They are drop shipped from the manufacturer only!

Five-Drawe	Five-Drawer File – Up to 200 sheets per drawer					
No. Sand ▲7867CS	No. White ▲7867CW	No. Gray ▲7867CG	No. Black	Dimensions Overall: 4034"w x 283%"d x 153%"h	Weight	SRP
				Inside Drawer: 37"w x 25¾"d x 2"h	175 lbs.	\$1333.00 ea
▲7868CS	▲7868CW	▲7868CG	▲7868CB	Overall: 46¾"w x 35¾"d x 15¾"h		
▲7869CS	▲7869CW	▲7869CG	▲7869CB	Inside Drawer: 43"w x 32¾"d x 2"h Overall: 53¾"w x 41%"d x 15%"h	220 lbs.	1549.00 ea
A/009C5	▲/009CW	▲/869CG	▲/009CB	Inside Drawer: 50"w x 3834"d x 2"h	275 lbs.	1847.00 ea
Ton Drower	Eilo Un to	100 ahaata na	r drower	moldo Blawer. 66 W X 66/4 G X E II	270 100.	101110000
	▲7977CW	100 sheets per ▲ 7977CG	▲7977CB	Overall: 40¾"w x 28¾"d x 15¾"h		
2/3//00	2 /3//01	2 /3//00	1 3110D	Inside Drawer: 37"w x 2534"d x 5/8"h	221 lbs.	2786.00 ea
▲7978CS	▲7978CW	▲7978CG	▲7978CB	Overall: 46¾"w x 35%"h x 15%"h		
				Inside Drawer: 43"w x 32¾"d x 5/8"h	305 lbs.	2904.00 ea
▲7979CS	▲7979CW	▲7979CG	▲7979CB	Overall: 53¾"w x 41¾"d x 15¾"h	005 11-	0455.00
				Inside Drawer: 50"w x 38¾"d x 5/8"h	365 lbs.	3455.00 ea
Flush Base	– 4" High					
No.	No.	No.	No.			
Sand	White	Gray	Black	Description		
7867WS	7867WW	7867WG	7867WB	Flush Base for 7867C, 7977C Series	14 lbs.	233.00 ea
7868WS 7869WS	7868WW 7869WW	7868WG 7869WG	7868WB 7869WB	Flush Base for 7868C, 7978C Series Flush Base for 7869C, 7979C Series	16 lbs. 20 lbs.	258.00 ea 312.00 ea
			7005WD	Tiusii base idi 76090, 79790 Selles	20 105.	312.00 ea
High Base -	– 20" High wi 7877W	th Bookshelf 7877G	7877B	High Book for 7967C 7077C Coring	52 lbs.	535.00 ea
7877S 7878S	7877W 7878W	7877G 7878G	7877B 7878B	High Base for 7867C, 7977C Series High Base for 7868C, 7978C Series	63 lbs.	607.00 ea
7879S	7879W	7879G	7879B	High Base for 7869C, 7979C Series	70 lbs.	668.00 ea





LIMITED LIFETIME WARRANTY

Limitation based on normal office usage and normal wear and tear.

▲ Oversized item, shipped by truck.

Items are drop shipped from the manufacturer.

Special freight terms apply, please inquire.

SAFCO® Steel Flat Files

Classic modular files featuring electrically welded heavygauge steel construction, double-thick wraparound corners, integral cap, and sturdy inner frames. five-drawer files store up to 500 sheets per unit active filing, 750 sheets semi-active, and 1000 sheets inactive. Ten-drawer files allow for easy retrieval of materials with ten separate 1" deep drawers. All files stack securely up to five units high with anti-slip pads between units to eliminate shifting. Available in three sizes and four colors. Additional features include museum/archival-quality paint finish, steel side roller assembly with case hardened ball-bearing rollers for smooth drawer operation, rear bumper pads, drawer safety stops, heavy duty drawer rails for precision alignment, rear drawer hoods, and hinged front depressors. Please note that these are not stock items. They are drop shipped from the manufacturer only!



	Color No.	Color No.	Color No.	Color No.	Overall	Inside	Shpg.	
Description	Sand	White	Gray	Black	(H x W x D)	(W x D)	Wt.	SRP
▲5-Drawer File	4994S	4994W	4994G	4994B	161/2" x 403/8" x 293/8"	37" x 26"	160 lbs.	\$1259.00 ea
Closed Base	4995S	4995W	4995G	4995B	6" x 40%" x 26%"		22	219.00 ea
High Base	4975S	4975W	4975G	4975B	20" x 40%" x 29%"		37	483.00 ea
▲5-Drawer File	4996S	4996W	4996G	4996B	161/2" x 463/8" x 353/8"	43" x 32"	195 lbs.	1459.00 ea
Closed Base	4997S	4997W	4997G	4997B	6" x 46%" x 32%"		26	236.00 ea
High Base	4977S	4977W	4977G	4977B	20" x 46%" x 35%"		43	515.00 ea
▲5-Drawer File	4998S	4998W	4998G	4998B	161/2" x 533/8" x 413/8"	50" x 38"	250 lbs.	1727.00 ea
Closed Base	4999S	4999W	4999G	4999B	6" x 53%" x 38%"		30	295.00 ea
High Base	4979S	4979W	4979G	4979B	20" x 53%" x 41%"		48	536.00 ea
Lock Kit	4981 (H	Kit includes	lock and 2	keys)				74.00 ea
▲10-Drawer Fil	e 4986S	4986W	4986G	4986B	161/2" x 463/8" x 353/8"	43" x 32"	278 lbs.	2576.00 ea
Closed Base	4997S	4997W	4997G	4997B	6" x 46%" x 32%"		26	236.00 ea
High Base	4977S	4977W	4977G	4977B	20" x 46%" x 35%"		43	515.00 ea
Lock Kit	4983 (H	Kit includes	lock and 2	keys)				74.00 ea
Closed Base - 6	6" High, Hi	gh Base 20	" High					

SAFCO® Drawer Dividers

Organize smaller documents with selfsticking rigid vinyl 11" long dividers. Peel away backing and press in play

backing and press in place. Used in metal files. Pkg. 20/box.

No. 4980

SRP \$94.00 bx

SAFCO® Plan File Portfolio

Drawer retrieval is simplified because all related drawings are kept together. Portfolios make transporting your drawings easy. Pkg. 10/box.

	For Drawing	Use With	
No.	Size	File No.	SRP
3011	24" x 36"	4994	\$220.00 bx
3012	30" x 42"	4996/4986	250.00 bx

Oversized item, shipped by truck.

Items are drop shipped from the manufacturer.

Special freight terms apply, please inquire.



SAFCO® Fácil Flat File Cabinet

Fácil flat files are an economical solution for all non-archival storage needs. Features include nylon ball-bearings, functionally designed label holders, and chrome drawer handles. Drawer capacity is 60 lbs. Unit can be stacked up to two high on closed base and one high on high base. Available in Light Gray. Some assembly required.

		Dimensions	Inside Drawer		
No.	Description	WxDxH	WxDxH	Weight	SRP
▲ 4969	Flat file, Small	401/4" x 26" x 161/2"	37" x 25" x 11/4"	118 lbs.	\$689.00 ea
4970	Closed base, Small	401/4" x 24" x 43/4"		13 lbs.	99.00 ea
4971	High base, Small	401/4" x 253/4" x 201/2"		38 lbs.	249.00 ea
▲ 4972	Flat file, Medium	46¼" x 32" x 16¼"	43" x 31" x 11/4"	150 lbs.	849.00 ea
4973	Closed base Medium	46¼" x 30" x 4¾"		16 lbs.	109.00 ea
4974	High base, Medium	46¼" x 31¾" x 20¾"		44 lbs.	279.00 ea



SAFCO® Steel Roll Files

Heavy steel construction with anti-racking design. The square fiberboard tubes are reinforced with aluminum molding. Each tube can hold 4-7 lbs. of rolled material. Reversible door for left or right opening. Door label and label grid included for easy identification of contents. Files are stackable for high-volume storage. Available in two tube sizes (3¼" and 2¼"). Shipped assembled. Tropic Sand finish.

	Cabinet	Number	Tube	Ship	
No.	WxDxH	of Tubes	Size	Weight	SRP
4959	15¼" x 32" x 15¼"	16	31/4"	36 lbs.	\$456.00 ea
4960	15¼" x 38" x 15¼"	16	31/4"	43 lbs.	487.00 ea
4961	15¼" x 44" x 15¼"	16	31/4"	47 lbs.	522.00 ea
4962	15¼" x 38" x 15¼"	36	21/4"	45 lbs.	503.00 ea
4963	15¼" x 44" x 15¼"	36	21/4"	50 lbs.	545.00 ea



SAFCO® Corrugated Fiberboard Roll Files

An economical way to organize and store drawings, charts, plans, blueprints, maps, and other rolled materials. Corrugated fiberboard shell is two layers thick and reinforced by a steel frame. Square tubes offer easy removal of contents and are reinforced with black plastic molding. Dustresistant doors keep materials clean. Index grids for easy identification of contents. Tropic Sand color, complemented by black handles.

N	lo. of	Tube	Ship	
No. S	lots	Size	Wt.	SRP
25" Tube L	ength (C	Cabinet: 1	5¾"h x 15¾	"w x 25¾"d)
3050 1	6	31/2"	11 lbs.	\$204.00 ea
3060 2	25	2¾"	12 lbs.	223.00 ea
37" Tube L	ength (C	Cabinet: 1	5¾"h x 15¾	"w x 37¾"d)
3051 1	6	31/2"	14 lbs.	209.00 ea
3061 2	25	23/4"	14 lbs.	235.00 ea
43" Tube L	ength (C	Cabinet: 1	5¾"h x 15¾	"w x 43¾"d)
3052 1	6	31/2"	15 lbs.	229.00 ea
3062 2	25	23/4"	17 lbs.	248.00 ea



SAFCO® Tube Stor K/D Roll Files

Shipped and sold unassembled, these easy-to-assemble files store flat and set up in minutes. Square fiberboard tube compartments offer easy removal of contents. Built-in length adjusters at 24" and 30" (and 36" on the 42" deep tubes) customize the length. Bright white finish with large label area outside and handy grid inside. Velcro fasteners secure doors and plastic channels protect edges. Corrugated fiberboard with wood side panels for strength. Packed two per box.

No.	Slots	Overall/Slot Dimensions		SRP
				SNF
3092	18	11½"h x 23½"w x		
		3¾"sq. x 29¼"d	22 lbs.	\$166.00 ct
3093	32	11½"h x 23½"w x	30¾"d	
		2¾"sq. x 29¼"d	28 lbs.	186.00 ct
3094	18	111/2"h x 231/2"w x	37"d	
		3¾"sq. x 36"d	26 lbs.	204.00 ct
3095	32	111/2"h x 231/2"w x	37"d	
		2¾"sq. x 36"d	34 lbs.	224.00 ct
3096	18	111/2"h x 231/2"w x	43"d	
		3¾"sq. x 42"d	30 lbs.	258.00 ct
3097	32	111/2"h x 231/2"w x	43"d	
		23/4"sq. x 42"d	36 lbs.	286.00 ct

SAFCO® Mobile Roll Files

"Grandstand" design allows rolls of various sizes to be stored upright in one file with easy access. Compartments are edged with a protective plastic molding to keep edges from wearing. Solid wood-core product with a long-wearing textured putty vinyl laminated finish. 2" swivel casters offer instant mobility. Assembly required.

No.	No. of Slots	Overall Dimensions
3042	12	23¼"h x 15¼"w x 13¼"d
3043	21	28%" h x 301/8"w x 153/4"d
3045	8	28%" h x 301/8"w x 153/4"d
3082	20	23¼"h x 15¼"w x 13¼"d
3083	50	287/8"h x 301/8"w x 153/4"d



Slot Dimensions	Shipping Wt.	SRP
33/8"sq.	20 lbs.	\$199.00 ea
3¾"sq.	49 lbs.	334.00 ea
7"sq.	46 lbs.	325.00 ea
2¾"sq.	21 lbs.	203.00 ea
2¾"sq.	55 lbs.	360.00 ea



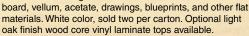
SAFCO® Upright Roll Files

Compact yet durable, files are constructed of corrugated fiberboard and reinforced by plastic molding for extra-long durability. Includes slotted hand hole and four non-slip rubber feet. Finished in a subtle walnut woodgrain. Base is 15" wide x 12" deep, height is 12" in front and 22" in back. Shipped flat but easily sets up in minutes. Shipping weight is 4 lbs.


No.	Slots	Tube Size	Wt.	SRP
3079	12	31/8" x 35/8"	4 lbs.	\$66.00 ea
3081F	20	23/4" x 23/4"	4 lbs.	69.00 ea

SAFCO® Giant Stack Trays

Modular stacking trays that stack up to five feet high to form a complete flat filing system. They're constructed of high density polyethylene with steel reinforcement for rigid support and strength. Easy to clean. Trays have a 40 lb. load capacity and are ideal for storing matte



No.	Dimensions	Wt.	SRP
4896	Overall Top: 3/4"h x 39"w x 26"d	25 lbs.	\$127.00 ea
4897	Inner: 2"h x 363/8"w x 241/4"d		
	Overall: 3"h x 39"w x 26"d	21 lbs.	168.00 ea
4898	Overall Top: 3/4"h x 451/4"w x 34"d	43 lbs.	141.00 ea
4899	Inner: 2"h x 421/2"w x 321/2"d		
	Overall: 3"h x 451/4"w x 34"d	32 lbs.	198.00 ea



Economical solution to organizing plans in office or permanent storage. Sturdy, stackable, attractive corrugated cardboard with reinforced bottom. Gray lettering on white background. Side handles with identification labels on interior and exterior. The MGR-25 and MGR-37 have sixteen 4" x 4" slots. Partitions can also be removed to create four 8" x 8" slots. The MGR-25-9 and MGR-37-9 have nine 51/4" x 51/4" slots.

No.	Dimensions	SRP
MGR-25	25"h x 16"w x 16"l	\$77.75 ea
MGR-37	37"h x 16"w x 16"l	84.25 ea
9 Slot		
MGR-25-9	25"h x 16"w x 16"l	New 77.75 ea
MGR-37-9	37"h x 16"w x 16"l	84.25 ea



The stackable solution for easy access to rolled drawings. Perfect for economical and durable permanent storage of documents, prints, graphics, art, maps, film, and other items. Features include: "trussed interior" for exceptional stacking strength, end access for easy retrieval when stacked, modular design for easy relocation (may also be used in a vehicle), and labeled integral end flap for easy identification and organization. Single unit can be used vertically. Each unit has seven large and two small triangular compartments. The large compartments store up to a 4" roll or a multiple of smaller rolls and the small compartments store up to a 21/2" roll or a multiple of smaller rolls. Made of attractive corrugated cardboard with deep gray lettering on a white background. Shipped flat, two units per package. Available in two sizes.

No.	Dimensions	SRP
TF25	61/2"h x 29"w x 27"d	\$95.30 pk
TF37	6½"h x 29"w x 39"d	103.25 pk

SAFCO® MasterFile 2 Accessories

Carrier Strips are self-adhesive and can be cut into one hundred 24" strips, eighty 30" strips, or fifty 48" strips. Each has pre-printed I.D. blocks. Available in film laminate or transparent polyester.

No.	Description	Size	SRP
MasterFile	2 Accessories		
6551	Film Laminate Strips	21/4"w x 217'	\$144.00 ea
6552	Polyester Strips	21/4"w x 217'	154.00 ea
6553	Polyester Strips	2½"w x 216'	144.00 ea



SAFCO® B-Size Plan File Cabinets

Safely stores 11" x 17" and 13" x 19" Super-B drawings, plans, or artwork. Cabinet capacity is 1600, 11" x 17" sheets or 10 lbs. per drawer. Inside drawer dimensions: 20½"w x 14½"d x 2¾"h. Steel drawers have plastic fronts and durable, smooth glides. Four drawer, stackable cabinets can be placed on optional Caster Base providing a sturdy, mobile foundation.

No.	Description	Weight	SRP
Dimensi	ons 22"w x 16"c	1 x 15"h	
4945LG	Light Gray	32 lbs.	\$345.00 ea
4945CH	Charcoal	32 lbs.	345.00 ea
Dimensi	ions 22½"w x 16	"d x 2"h	
4946BL	Caster Base	7 lbs.	77.00 ea



Wire Roll Files



ALVIN® Step-Design Roll File

Unique step-design base includes twenty-four 31/8" x 31/8" openings for easy access to rolled maps, plans, drawings, and tubes. The four swivel casters give it high mobility. Constructed of white plastic-coated heavy-gauge steel rods. Includes custom-fitted bottom dust protector. Overall dimensions: 32"h x 21"w x 14"d. Assembly required. Shipping weight 15 lbs.

No. WSF36 SRP \$86.00 ea



ALVIN® Wire Bin Roll File

Four 8" x 8" openings make this heavy-duty storage bin an ideal organizer for rolled maps, plans, drawings, and tubes. The four swivel casters give it high mobility. Constructed of white plastic-coated heavy-gauge steel rods. Includes custom-fitted bottom dust protector. Overall dimensions: 30"h x 17"w x 17"d. Assembly required. Shipping weight 10 lbs.

No. WRF34 SRP \$78.00 ea



ALVIN® Wire Bin Roll File

Twenty 4" x 4" openings make this heavy-duty storage bin an ideal organizer for rolled maps, plans, drawings, and tubes. The four swivel casters give it high mobility. Constructed of black plastic-coated heavy-gauge steel rods. Overall dimensions: 30"h x 22"w x 18"d. Assembly required. Shipping weight 11 lbs.

No. WRF40

SRP \$69.00 ea



ALVIN® King-Size Roll File

Four 9" x 14" openings make this heavy-duty storage bin an ideal organizer for rolled maps, plans, drawings, and tubes. The four swivel casters give it high mobility. Constructed of white plastic-coated heavy-gauge steel rods. Overall dimensions: 26"h x 28"w x 18"d. Assembly required. Shipping weight 15 lbs.

No. WRF38

SRP \$100.00 ea



ALVIN® Roll File Cart

Heavy-duty storage bin contains twenty-four 3%" x 4" openings and can accommodate up to a 3½" tube. The four swivel casters give it high mobility. Constructed of white plastic-coated heavy-gauge steel rods. Overall dimensions: 28"h x 24½"w x 17"d. Assembly required. Shipping weight 15 lbs.

No. WTF35

SRP \$65.00 ea



ALVIN® Wire Bin Roll File

Twelve 5½" x 5½" openings make this heavy-duty storage bin an ideal organizer for rolled maps, plans, drawings, and tubes. The four swivel casters give it high mobility. Constructed of black plastic-coated heavy-gauge steel rods. Overall dimensions: 30"h x 24"w x 18"d. Assembly required. Shipping weight 11 lbs.

No. WRF55

SRP \$69.00 ea

Vertical Plan Files



SAFCO® Tubular Steel Wire Roll Files

Economical, lightweight tubular steel frame with chrome plated grids, rolls easily to point-of-use on twin wheel casters (two lock). Square design provides easy access and removal of materials. Light gray finish. Assembly required.

No.	Description	SRP
Holds 1	2 tubes, 33/4" x 33/4" grid size	
3090	18¼"w x 14¼"d x 23¾"h	\$98.00 ea



SAFCO® Chrome Wire Roll Files

Attractive chrome plated units are constructed from heavy-gauge steel rod. Four swivel casters allow easy mobility to point-of-use. Grandstand design provides easy identification of contents. Simple assembly – unfold unit and drop in base and grids.

No.	Description	SRP
Holds	24 tubes, 31/8" x 31/8" grid size	
3089	22½"w x 145%"d x 32¼"h	\$180.00



ea

PlanHold/Print-Lock™ Hanging Clamps

Clamps are fully compatible with all other manufacturer's racks and stands. Constructed of extruded aluminum with polished chrome plated cast alloy wing knobs. Mounting clips are user friendly and will not stick or jam. Wing knobs are guaranteed for life. The entire clamp is warranted for 10 years. Holds 100 sheets or 20 pounds and come with green color label holders. Packed six per box.

	Clamp		Overall	
No.	Size	Weight	Length	SRP
4301-6	18"	6 lbs.	19¾"	\$156.00 bx
4302-6	24"	7 lbs.	25¾"	174.00 bx
4303-6	30"	8 lbs.	31¾"	204.00 bx
4304-6	36"	9 lbs.	37¾"	246.00 bx
4305-6	42"	10 lbs.	43¾"	264.00 bx



SAFCO® Mobile Stand

Rolls on four 3" swivel casters (front two lock). The Mobile Stand comes with 12 pivot brackets that move easily from side to side. Adjusts vertically from 43%" to 615%" to accommodate sheets up to 54". Base extends from 27½" to 37½" for balance. Width is 27". Holds up to 12 Hanging Clamps, any size (clamps must be ordered separately). Tropic Sand color. Weight 47 lbs.

No. 5026 SRP \$595.00 ea



SAFCO® Mobile Vertical File

Economical stand is built to withstand the rigors of a construction environment and is equally at home in design offices. Features steel construction with four ball bearing swivel casters (two lock). Width adjusts to fit 24", 30", or 36" Hanging Clamps (Clamps must be ordered separately). Mobile Vertical File holds up to 12 clamps that simply drop in and lift out. Height adjusts to hold drawings up to 48" long. Stores up to 1200 3-mil sheets or 240 lbs. Easy set up. 27% to 39% "w x 16"d x 40" to 52"h. Tropic Sand color. Weight 25 lbs.

No. 5059 SRP \$323.00 ea

SAFCO® Standard Hanging Clamps

Extruded aluminum clamp holds sheets firmly. Each holds an amazing 20 lb. maximum weight, (100 individual sheets)! Features black "Aculon" plastic wing knobs and hanging clip and is guaranteed for life. Packaged and sold six per box.

	Clamp		Overall	
No.	Size	Weight	Length	SRP
5001-6	18"	6 lbs.	19¾"	\$228.00 bx
5002-6	24"	7 lbs.	25¾"	252.00 bx
5003-6	30"	8 lbs.	31¾"	282.00 bx
5004-6	36"	9 lbs.	37¾"	294.00 bx
5005-6	42"	10 lbs.	43¾"	318.00 bx

SAFCO® Mobile Plan Center

This filing system holds up to 18 Hanging Clamps (clamps must be ordered separately) and rolls smoothly on four swivel casters.

Measures 51" high, 25¾" to 43¾" wide, 20½" deep.



Width adjusts to accept hanging clamps 24" to 42" long. Tropic Sand color. Weight 33 lbs.

No. 5060

SRP \$476.00 ea



SAFCO® Drop/Lift Wall Rack

Can be mounted at any height for customized convenience. Rack extends less than 12" yet holds up to 12 Hanging Clamps. The clamps simply drop in for storage and lift out for use (clamps must be ordered separately). Mounting hardware included. Permanent mount 30" to 48". Tropic Sand color. Weight 2 lbs.

No. 5030

SRP \$58.00 ea



SAFCO® Pivot Wall Rack

Stand comes with 12 quick-reference pivot brackets. Rack will hold any length sheet as long as the unit is mounted high enough. Width is 24" and height is 9½". Holds up to 12 Hanging Clamps (clamps must be ordered separately). Mounting hardware included. Tropic Sand color. Weight 17 lbs.

No. 5016

SRP \$265.00 ea



SAFCO® Drop/Lift Cubicle Wall Rack

Designed for today's office environment, this drop/lift wall rack easily fits over a solid partition wall (up to 3½" thick) to keep current projects handy in a minimum of space. Holds up to 600 sheets in six Hanging Clamps (Clamps must be ordered separately). Steel rack extends less than 6" from wall, clamps hang 18" from top of wall. Includes mounting hardware. Charcoal color. Weight 4 lbs.

No.	Description	SRP
5029	Cubicle Wall Rack, Set/2	\$51.00 ea

Vertical Files, Lamps

MAYLINE® VERTICAL PLAN FILES

Mayline® Vertical Plan Files are the ideal choice for economical, mobile filing of active documents. Document binders have an easy-to-use clamp that grips sheets securely without punching or stapling. Mayline® clamps and pivot hangers have been designed to be interchangeable with the systems of other manufacturers, so you can easily integrate Mayline® clamps or components into your existing system. Perfect for engineering and construction applications. Limited lifetime warranty.



MAYLINE® End Resting Wall Rack

Rack extends 15" from wall. Clamps easily drop in and lift out. 12 clamp capacity. Holds up to 1200 sheets. Clamps sold separately. Sand Beige color. Weight 6 lbs.

No. 9319

SRP \$68.00 ea



MAYLINE® Pivot Wall Rack

Mounts on wall to accommodate any sheet size. Includes 12 hangers. 12 clamp capacity. Holds up to 1200 sheets. Clamps sold separately. Sand Beige color. Weight 18 lbs.

No. 9309H

SRP \$280.00 ea



MAYLINE® Mobile Plan Center

Height adjusts 40" to 52"; 16" deep. 12 clamp capacity. Holds up to 1200 sheets. Accepts clamps of 24", 30", and 36" lengths. Clamps sold separately. Sand Beige color. Weight 26 lbs.

No. 9429

SRP \$495.00 ea



MAYLINE® Rolling Stand

Height adjusts to 60"; depth to 43". Includes 12 hangers. Holds up to 1200 sheets. Clamps sold separately. Sand Beige color. Weight 55 lbs.

No. 9329H

SRP \$638.00 ea



MAYLINE® Clamps

Solid steel knobs and spring clip for maximum durability. Each clamp holds 100 sheets. Steel wing knobs turn for easy opening and secure closing. Packed six per box. Limited lifetime warranty.

No.	Filing Size	Weight	SRP
93316	18"	6 lbs.	\$163.00 bx
93326	24"	8 lbs.	185.00 bx
93336	30"	9 lbs.	205.00 bx
93346	36"	10 lbs.	247.00 bx
93356	42"	12 lbs.	273.00 bx

SPIROLL Drawing



part will be safely housed within an aluminum extrusion, while you work on the upper portion. Vinyl board cover can be installed over the spiral mounting bracket. Comes with a pair of standard Lexan clips for the attachment of parallel straightedge cables at any location. For use with all conventional instruments, including drafting machines and T-squares.

	Length of	Max. Width	
No.	Extrusion*	of Drawing	SRP
SP142	42"	41"	\$120.00 ea
SP148	48"	47"	135.00 ea
SP160	60"	59"	159.00 ea
SPC	Two replacer	ment end caps	8.00 pk
RC1	Replacemen	t clips (2/pk)	
	for attaching	straightedge	5.00 pk
	Formerly SP	CL	

* Plastic end caps extend 1/2" beyond each end of extrusion.



Design-engineered for functional beauty, this lamp takes up virtually none of your working space yet illuminates all of it with crisp white light. Adjustable zinc clamp secures the lamp to the edge of your drafting table. Features precision-cast swivel, springbalanced suspension and 45" reach. The bulb lasts over 20,000 hours and, unlike incandescent bulbs, retains 100% of its light output throughout its life. 100w quartz halogen bulb and 8-foot cord included.

No.	Color	SRP
6005	Black	\$259.00 ea
6005BULB	Replacement bulb	40.00 ea



Energy-saving, 100w quartz halogen bulb with HI/LO position switch, produces 900' candles of illumination, with a scientifically-designed parabolic reflector. Full 5" diameter, 3-diopter glass lens. This task lamp has a 45" suspension reach. Includes architect's adjustable clamp with 21/2" opening, plus a convenience outlet in the base. Built-in handle on the shade. 9', 3-conductor grounded cord. Board attachment clamp included.

No.	Description	SRP
AH726	Black lamp	\$329.00 ea
6005BULB	Replacement bulb	40.00 ea



LINECO Weight Bags

Weight bags are used to hold artwork, photos, textiles, or other items in position while working. They also provide weight pressure to hold glued items together while drying.

No.	Description	SRP
969-1101	1/2 lb. Wt. Bag, 13/8" X 41/2"	\$8.83 ea
969-1201	1 lb. Wt. Bag, 1½" X 7"	10.45 ea

Lamps



Combination Lamp

Fluorescent and incandescent lighting in one convenient unit. Independent rocker switches enable you to operate the lights

Fluorescent Task Light Ideal for office and drafting

features all metal construction and

surfaces. The 38" reach extension

arm offers a wide range of positioning

a heavy-duty desktop mounting

clamp that fits up to 2.5" thick

environments, this extremely versatile and reliable task light

independently or together. Spring-balanced swing arm features spring covers and a generous 45" reach. Large comfortable thumb knobs make it easy to adjust arm and shade angle. The 10" diameter heavy-duty metal shade has a stay cool handle for easy positioning. All-metal construction with 3-prong grounded power cord, electronic ballast, and heavyduty metal mounting clamp. Takes one energy-saving T5 28w circular fluorescent bulb (included) and one 100w maximum incandescent bulb (not included). UL listed.

No.	Color	SRP
CL1755-B	Black	\$99.95 ea
CL1755-D	White	99.95 ea
CL1755-BULB	Replacement bulb	New 6.95 ea



ALVIN® Swing-Arm Lamp

Swing-arm lamp with a ventilated 61/2" diameter metal shade with double baffle to reduce glare. Spring-balanced arm locks securely in any position with a 32" extension. Two-way mounting clamp for tables up to 2" thick. Takes a 100w bulb (not included).

No.	Color	SRP
G2540-B	Black	\$18.95 ea
G2540-D	White	18.95 ea
Heavy-dut	y model, 45" reach	
G2518-B	Black	89.00 ea

89.00 ea



No.	Color	SRP
ML100-B	Black	\$28.95 ea
MI 400 D	\	00.05



ALVIN® Magnifier

system for adjusting to any position. Arm height adjusts to 36"

No. FD206ST

maximum. 4" diameter optically fine-ground 3-diopter glass lens with 1.75x magnification. Metal clamp. Takes a 60w bulb (not included).

No.	Color	SRP
ML100-B	Black	\$28.95 ea
ML100-D	White	28.95 ea



options. The 18" x 4.5" heavy-duty rectangular



ALVIN® Clip Light

Versatile gooseneck clip light can be used anywhere additional light is needed. The metal shade concentrates illumination then diffuses it with a 41/2" baffle. Takes a 60w bulb (not included).

No.	Color	SRP
CLC400-B	Black	\$11.95 ea
CLC400-D	White	11.95 ea



SRP \$49.00 ea



ALVIN® Magnifier Lamp

Professional, low heat magnifying lamp with high quality, extra-large 5" diameter lens features a fully adjustable internal spring arm with a 45" reach. Convenient stay cool handle on head for positioning. 3-diopter glass lens provides 1.75x magnification. Removable protective lens cover

makes this magnifier lamp usable as a table lamp. Takes one T5 22w daylight simulation bulb (included). Includes heavy-duty desktop mounting clamp that fits up to 21/2" thick surfaces. All metal construction. UL listed.

Color SRP No. ML255-B \$89.95 ea Black ML255-D White 89.95 ea ML255-BULB Replacement bulb New 6.95 ea



ALVIN® Trim Design Magnifier Lamp

ballast. UL listed.

Perfect for precision work, this lamp magnifies your work and also lights up your work surface. Trim Design lamp features a fully adjustable internal spring arm with 45" reach. Includes extra large 5" diameter, 3-diopter glass lens with 1.75x magnification. Adjustable lamp head. Removable protective lens cover makes this magnifier lamp usable as a table lamp. Takes one T5 22w energy-saving, compact fluorescent bulb (included). Includes heavy-duty desktop mounting

No. Color SRP ML225-B \$79.95 ea Black ML225-D White 79.95 ea Replacement bulb New 6.95 ea ML225-BULB

clamp that fits up to 21/2" thick surfaces. Electronic

ALVIN® Refill Lenses for Magnifier Lamps

Designed for use with ML225 and ML255 magnifier lamps, these high quality 5" diameter glass lenses are available in three powers. Approximate object enlargement is: 3 diopter - 1.75x, 5 diopter - 2.25x and 8 diopter - 3.00x.

No.	Description	SRP
MLL-3	Lens, 3D optical	\$19.95 ea
MLL-5	Lens, 5D optical	23.95 ea
MLL-8	Lens, 8D optical	26.95 ea



This 2 in 1 portable lamp is our most versatile ever. Functions as a handy desk lamp with base or simply clamp it on with the plastic C-Clamp (both included). Features 40" reach extension arm. On/Off switch on shade. Takes a PL-13w bulb (included) and are easily obtainable at any home store (60w incandescent).

No. Color SRP PL2522 Black \$59.00 ea



Lightweight and compact, it folds neatly together making it conveniently portable and great for taking to craft clubs and classes. Perfect for sewing, scrapbooking, quilting, painting and all other detailed hobbies. 110 volts. Includes 13w low energy, daylight simulation bulb. Replacement 13w daylight bulb: No. U13623. Carrying case sold separately.

No.	Description	SRP
U33050	Compact Lamp, White	\$54.99 ea
U33501	Compact Lamp, Black	66.99 ea
U33507	Compact Lamp, Silver	66.99 ea
U13623	13W replacement bulb	21.00 ea
U62000	Compact Carry Bag	19.99 ea



surface – tables, counter tops, shelving, and more. See the colors of your photos, paper, and embellishments with incredible accuracy. Every detail comes to life under the cool, low-glare illumination of the OTT-LITE®

TrueColor™ Clip-On Lamp. Plus, the functional design makes this lamp extremely versatile with a strong clamp that holds tight, an adjustable shade that rotates to direct light right where you need it, and a flexible neck that twists and bends for easy positioning. Energy-efficient OTT-LITE® TrueColor™ bulb included. Uses replacement tube OLPL13TC.

No.	Description	SRP
L13516	Clip-On Lamp	\$69.95 ea
OLPL13TC	13w OTT-LITE® bulb	24.95 ea

ADJUSTABLE CLAMP

Heavy-duty adjustable clamp allows for mounting of magnifier and task lamps on drafting tables and other

angled surfaces up to 2½"
thick. A comfortable knob provides easy positioning to the desired angle and then locks securely in place to prevent the lamp from moving. Designed for use

with CL1755, ML255, ML225, and FL655.

No.	Color	SRP
ALCLAMP-B	Black	\$12.95 ea
ALCLAMP-D	White	12.95 ea

CLAMP (Not Shown)

Four-way plastic clamp fits the G2540, PL2522, and ML100. Black only. Fits up to $1\frac{1}{2}$ " thick surface.

No. C-CLAMP SRP \$7.95 ea



DAYLIGHT™ Scrapbook Lamp

This essential tool combines a fantastic light source, with an extremely useful organizing tray that conveniently holds paper punches,

rubber stamps, scissors, etc. It also includes a handy clamp for holding all those essential scrapbooking materials like papers, die cuts, and stickers. This is every scrapbooker's dream come true! 110 volts. Includes 18w low-energy, daylight simulation bulb. Replacement 18w daylight tube: No. U13621.

No.	Description	SRP
U33090	Scrapbook Lamp	\$105.00 ea
U13621	18w replacement bulb	21.00 ea



Unique flip-lid design, reveals a built-in 3x optical grade magnifier. Multi-position head, with 360° rotating base, adjusts easily to direct the low-heat,

low-glare, natural daylight illumination. Match papers and trims easily and get perfect die cuts using this versatile lamp. Cool, soothing light reduces eyestrain. Dual-lever positioning options for base and shade provide convenient lamp adjustment. Long-life, 13w TrueColor™ bulb included. Uses replacement tube T135Z5.

NO.	Description	Onr
4134X2	Magnifier Lamp	\$139.95 ea
T135Z5	13w TrueColor™ bulb	24.95 ea

TESTRITE® Studio Light

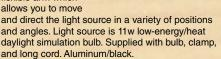
This outstanding light source includes a 10" diameter aluminum reflector that swivels to any angle with its wooden handle, and accepts a 75 watt household bulb. Its 3-section telescopic stand adjusts to 7' high and weighs just 4 lbs. 8' cord plugs into any outlet.

No. 124/3A SRP \$89.95 ea



DAYLIGHTTM Easel Lamp

Specially designed for painting, drawing, or displaying on an easel. This lamp can also be easily clamped on to any flat surface. The lamp hood is attached to a flexible arm which



No. U31075



SRP \$74.99 ea

OTT-LITE® Rechargeable TrueColor™ Battery Powered Task Lamp

Work comfortably for hours under low-heat, low-glare, natural daylight illumination. Unique fold-up design features a handle for portability and a swivel base. Fits easily into tight spaces. Shade opens and extends up to 180° vertically. Recharge battery for up to three hours use. Also use with AC adaptor (included). Long-life, 13w TrueColor™ bulb included. Uses replacement bulb T57J3C.

No.	Description	SRP
T4937C	Battery Task Lamp	\$129.95 ea
T57J3C	Replacement bulb	24.95 ea

New


ALVIN® Chairs

PRESTIGE Artist/Drafting Chair

A deluxe drafting chair for the serious artist or designer that is both comfortable and sturdy. Features include pneumatic height control, polypropylene seat and back shells, a height- and depth-adjustable backrest with tilt-angle control, articulating seat and backrest, dual-wheel casters and a 24" diameter reinforced nylon base. Adjustable 18" diameter reinforced nylon standard. Seat cushion is 19"w x 18"d x 3" thick. Backrest is 17"w x 15"h x 3" thick. Height adjusts from 24" to 34". Optional armrests available on page 29.

No. Fabric Color Weight SRP
DC310-40 Black 32 lbs. \$229.00 ea





PRESTIGE II Artist/Drafting Chair

A smart variation on our most popular drafting chair, the Prestige II is designed to meet the needs of professional artists and designers. Features include pneumatic height control, polypropylene seat and back shells, a height-and depth-adjustable backrest with tilt-angle control, articulating seat and backrest, dual-wheel casters, and a 24" diameter reinforced nylon base. Adjustable 21" diameter black foot ring comes standard. Seat cushion is 19"w x 18"d x 3" thick. Backrest is 17"w x 15"h x 3" thick. Height adjusts from 24 to 34. Optional armrests available on page 39.

No. Fabric Color Weight SRP DC410-40 Black 36 lbs. \$249.00 ea





Office version

ART DIRECTOR Executive Leather Chairs

With an extra thick seat cushion and high back that are both covered in beautiful, high-quality buffalo leather, the drafting version of this executive chair is unlike any other drafting chair on the market today. Perfect for the drafting professional or executive seeking the ultimate in quality, comfort, and good looks. Features include arm rests, pneumatic height control, and dual-wheel casters on a 26" diameter reinforced nylon base. The extra thick seat cushion is 20" w x 19"d x 3" thick. The backrest is 19"w and rises 20" above the seat. Office model height adjusts from 17"-21". Drafting model includes CK49 height extension kit and adjusts from 24½" to 28½".

No. Fabric Color Weight SRP

Drafting Height
CH777-90DH Black leather 51 lbs. \$400.00 ea

Office Height
CH777-90 Black leather 45 lbs. 380.00 ea

OLYMPIAN Comfort Chairs

Designed for comfort and durability, this chair is tailor-made for larger-sized or taller people up to 280 lbs. The ergonomically contoured molded foam seat is extra-thick with a waterfall edge for maximum comfort. Pneumatic height control raises and lowers the chair quickly. The included arm rests are height and width adjustable. Additional features include dual-wheel casters and a 26" diameter polished aluminum base. Seat cushion is 22"w x 21"d x 4" thick. Backrest is 21"w, 3½" thick, and rises 22" above the seat. Office model height adjusts from 17" to 21". Drafting model includes CK49 height extension kit and adjusts from 24" to 28".

No.	Fabric Color	Weight	SRP
Drafting Heigh	t		
CH300-40DH	Black	71 lbs.	\$420.00 ea
Office Height			
CH300-40	Black	65 lbs.	399.00 ea



VICEROY Artist/Drafting Chairs

The popular choice for the graphic designer, this contemporary drafting chair has superior quality at a reasonable price. Features include pneumatic height control, polypropylene seat and back shells, a height- and depth-adjustable hinged backrest, built-in steel teardrop footrest, dual-wheel casters, and a 24" diameter reinforced nylon base. Seat cushion is 18"w x 17"d x 2" thick. Backrest is 14"w x 12"h. Height adjusts from 23" to 33".

No.	Fabric Color	Weight	SRP
DC999-40	Black	30 lbs.	\$159.00 ea
DC999-60	Medium gray	30 lbs.	159.00 ea



ALVIN® Chairs



BUDGET Task Chairs

Affordable, sturdily-constructed task chairs are perfect for home, office, or student use. Features include pneumatic height control, polypropylene seat and back shells, a height- and depth-adjustable hinged backrest, dual-wheel casters, and a 22" diameter reinforced nylon base. Seat cushion is 17"w x 16"d x 2" thick. Backrest is 16"w x 12"h. Office model height adjusts from $16\frac{1}{2}$ " to $21\frac{1}{2}$ ". Drafting model includes CK38 height extension kit and adjusts from 24" to 29".

No.	Fabric Color	Weight	SRP
Drafting Heigh	nt		
CH222-40DH	Black	29 lbs.	\$130.00 ea
CH222-60DH	Gray	29 lbs.	130.00 ea
Office Height			
CH222-40	Black	23 lbs.	104.00 ea
CH222-60	Gray	23 lbs.	104.00 ea



ECONOMY Drafting Chair

A functional, economical drafting chair. Features include pneumatic height control, polypropylene seat and back shells, a depth-adjustable hinged backrest, built-in steel teardrop footrest, dual-wheel casters and a 23" diameter reinforced nylon base. Seat cushion is 16"w x 15"d x 2" thick. Backrest is 15"w x 10"h. Height adjusts from 23" to 28".

No.	Color	Weight	SRP
DC204	Black	19 lbs.	\$104.00 ea





VAN TECNO Manager's Chair

The intelligently designed Van Tecno chair is as comfortable as its sharp, contemporary look. Packed with features, it comes complete with height- and width-adjustable padded arm rests, pneumatic height adjustment from 18" to 22", and a 24" diameter reinforced nylon base with hooded casters. The extra-thick seat cushion is 20"w x 19"d x 3" thick and has a tilt mechanism with spring-adjusted tension control. The seat also features a four-position locking depth control. The molded polypropylene back frame is 20" wide, rises 25" above the seat, and features a stretched mesh backing and three-position tilt lock. Black only.

No. Description Weight SRP CH750 Mesh back, black 45 lbs. \$365.00 ea

ARGENTUM Mesh Back Chairs

With a contemporary look and ergonomic design, this chair is an ideal choice for any office or drafting environment. The height adjustable backrest features a tightly stretched silver mesh backing and ergonomically contoured design to provide good lumbar support. Pneumatic height control lets users raise and lower chair height quickly. Multiple controls for adjusting back rest tilt independently or in synchronization with seat tilt. Includes dual-wheel casters and a 26" diameter polished aluminum base. Backrest is 19½"w x 19½"h. Seat cushion features long-lasting molded foam and is 19½"w x 18"d x 3" thick. Office model height adjusts from 17" to 21". Drafting model includes CK49 height extension kit and adjusts from 24½" to 28½".

No.	Fabric Color	Weight	SRP
Drafting Heigh	t		
CH728-45DH	Black	45 lbs.	\$385.00 ea
Office Height CH728-45	Black	39 lbs.	360.00 ea







ck-40 Gray-

COMFORT CLASSIC Deluxe Task Chairs

Ergonomically designed for long-lasting service and extra comfort. Features include pneumatic height control, polypropylene seat and back shells, a height- and depth-adjustable hinged backrest with spring-adjusted rocking mechanism, dual-wheel casters and a 24" diameter reinforced nylon base. Seat cushion is 18"w x 17"d x 2" thick. Backrest is 16"w x 14"h. Office model height adjusts from 19" to 23". Drafting model includes CK49 height extension kit and adjusts from 26½" to 30½". Optional armrests available on page 39.

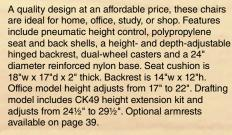
No.	Fabric Color	Weight	SRP
Drafting Heigh	nt		
CH290-40DH	Black	33 lbs.	\$185.00 ea
CH290-60DH	Medium gray	33 lbs.	185.00 ea
Office Height			
CH290-40	Black	24 lbs.	156.00 ea
CH290-60	Medium gray	24 lbs.	156.00 ea





Back view









Black-40

ALVIN® Chairs



MONARCH High Back Chairs

Black/Blue-85

Designed for the ultimate in style, comfort, and construction, the Monarch chair has contoured cushions and other ergonomic features that make it an outstanding value. High backrest provides solid orthopedic spine support and full-size upholstered seat is contoured for added comfort. Features include pneumatic height control, polypropylene seat and back shells, a height- and depth-adjustable backrest with tilt-angle control, adjustable seat pitch, dualwheel casters and a 23" diameter reinforced nylon base. Seat cushion is 19"w x 18"d x 3" thick. Backrest is 16"w x 19"h x 3" thick. Office model height adjusts from 18" to 23". Drafting model includes CK49 height extension kit and adjusts from 251/2" to 301/2". Optional armrests available on page 39.

Black/Leather-95

No.	Fabric Color	Weight	SRP
		Weight	Shr
Drafting Heigh			
CH555-20DH	Navy blue	43 lbs.	\$225.00 ea
CH555-40DH	Black	43 lbs.	225.00 ea
CH555-60DH	Medium gray	43 lbs.	225.00 ea
CH555-85DH	Blk w/blue		
	highlights	43 lbs.	260.00 ea
CH555-95DH	Blk w/leather		
	highlights	43 lbs.	270.00 ea
Office Height	3 3 4		
CH555-20	Navy blue	37 lbs.	199.00 ea
CH555-40	Black	37 lbs.	199.00 ea
CH555-60	Medium gray	37 lbs.	199.00 ea
CH555-85	Blk w/blue		
	highlights	37 lbs.	235.00 ea
CH555-95	Blk w/leather		
	highlights	37 lbs.	245.00 ea

WARRANTY

All ALVIN® Chairs have a 2-year warranty on gas cylinders and a 3-year warranty against defects in material and construction (except fabric). All fabric and foam meet strict California and BIFMA codes.











Black Leather-90

PREMO Ergonomic Chairs

Ergonomic features in a rugged contemporary design, the Premo is the ultimate in seating comfort at a reasonable price. Backrest provides solid orthopedic spine support and full-size upholstered seat is contoured for added comfort. Features include pneumatic height control, polypropylene seat and back shells, a height- and depth-adjustable backrest with heavy-duty spring tension angle control, dual-wheel casters and a 25" diameter reinforced nylon base. Seat cushion is 19"w x 17"d x 3" thick. Backrest is 16"w x 14"h x 21/2" thick. Office model height adjusts from 161/2" to 211/2". Drafting model includes CK49 height extension kit and adjusts from 24" to 29". Optional armrests available on page 39.

No.	Fabric Color	Weight	SRP
Drafting Heigh	nt		
CH444-20DH	Navy blue	39 lbs.	\$195.00 ea
CH444-40DH	Black	39 lbs.	195.00 ea
CH444-46DH	Burgundy	39 lbs.	195.00 ea
CH444-60DH	Medium gray	39 lbs.	195.00 ea
CH444-90DH	Black leather	39 lbs.	280.00 ea
Office Height			
CH444-20	Navy blue	33 lbs.	169.00 ea
CH444-40	Black	33 lbs.	169.00 ea
CH444-46	Burgundy	33 lbs.	169.00 ea
CH444-60	Medium gray	33 lbs.	169.00 ea
CH444-90	Black leather	33 lbs.	259.00 ea

PREMO Deluxe Chairs

Ergonomically designed for maximum comfort and longlasting service with a backrest rocking mechanism and stylish aluminum base to set this chair apart from the rest. Pneumatic height control raises and lowers the chair quickly and easily. Features include molded foam seat and back cushions, polypropylene seat and back shells, height- and depthadjustable backrest with spring-adjusted rocking mechanism, dual-wheel casters and a 23" diameter polished aluminum base. Seat cushion is 19"w x 17"d x 3" thick. Backrest is 16"w x 14"h x 21/2" thick. Office model height adjusts from 16" to 22". Drafting model includes CK49 height extension kit and adjusts from 231/2" to 291/2".

No.	Fabric Color	Weight	SRP
Drafting Heigh CH446-40DH		39 lbs.	\$270.00 ea
Office Height CH446-40	Black	33 lbs.	245.00 ea



MONARCH Executive Drafting Chair

Designed for the ultimate in style, comfort, and construction, the Monarch chair has contoured cushions and other ergonomic features that make it an outstanding value. High backrest provides solid orthopedic spine support and full-size upholstered seat is contoured for added comfort. Features include pneumatic height control, polypropylene seat and back shells, a height- and depth-adjustable backrest with tilt-angle control, adjustable seat pitch, built-in steel teardrop footrest, dual-wheel casters and a 24" diameter steel reinforced nylon base. Seat cushion is 19"w x 18"d x 3" thick. Backrest is 16"w x 19"h x 3" thick. Height adjusts from 24" to 34".

Fabric Color Weight SRP DC555-40 40 lbs. \$229.00 ea Black



SALAMBRO Mesh Fabric Manager's Chair

Sleek and stylish, this inviting chair will provide years of compliments and comfort. Finely crafted, it comes complete with width-adjustable padded arm rests, pneumatic height adjustment from 18" to 22" and a 24" diameter reinforced nylon base with hooded casters. The extra-thick seat cushion is 20"w x 19"d x 3" thick and has a spring-adjusted tilt mechanism. The vented mesh backrest is 19" wide, rises 21" above the seat, and has a spring-adjusted rocking mechanism that can be locked into the upright position if you choose. A padded lumbar support can be adjusted up and down for comfort. Black only.

No. Description Weight SRP High back, black 45 lbs. \$295.00 ea CH726

SALAMBRO JR. **Drafting Chair**

This drafting version of the popular Salambro Jr. chair is distinguishable mainly by its extra height. It comes complete with arm rests, pneumatic height adjustment from 24" to 28", and a 24" diameter reinforced nylon base with hooded casters and a 21" black foot ring. The extra-thick molded foam seat cushion is 18"w x 18"d x 3" thick. The vented mesh backrest is 18" wide, rises 18" above the seat and is depth adjustable. A padded lumbar support can be adjusted up and down for comfort. This model has no tilt or rock function. Black only.

Description DC724-40 Low back, black 45 lbs.







SALAMBRO JR. Mesh **Back Chair**

Extremely comfortable and stylish like its big brother, the Salambro, this finely crafted chair comes complete with arm rests, pneumatic height adjustment from 18" to 22" and a 24" diameter reinforced nylon base with hooded casters. The extra-thick molded foam seat cushion is 18"w x 18"d x 31/2" thick and has a 2-to-1 synchro tilt mechanism. For every 2° that the back reclines, the seat automatically tilts 1°. The vented mesh backrest is 18" wide, rises 18" above the seat, and has a springadjusted rocking mechanism that can be locked into the upright position if you choose. A padded lumbar support can be adjusted up and down for comfort. Black only.

No. Description CH724

Weight SRP Low back, black 40 lbs. \$259.00 ea



AMERICAN-STYLE Draftsman's Chair

New

Ruggedly constructed traditional chair that offers both comfort and durability. Features include pneumatic height control, a heightand depth-adjustable hinged backrest with polypropylene back shell, dual-wheel casters, and a 23" tubular chrome steel base with built-in foot ring. Seat cushion is made of long-lasting, comfortable molded foam and is 18"w x 18"d x 4" thick. Backrest is 15"w x 10"h. Height adjusts from 23" to 31" Comes complete with a set of locking casters and a set of non-slip floor glides.

No. DC778-34

Fabric Color Charcoal

Weight SRP 24 lbs. \$160.00 ea



HEIGHT

CONTROL!

ALVIN® Chairs



ALVIN® Utility Stool

An extremely rugged and stable utility stool on a traditional American-style base, this model has a durable urethane seat and backrest built to withstand heavy use in rigorous work environments. Will resist punctures, water, and most chemicals. Features include pneumatic height control, a height- and depth-adjustable hinged backrest, and a 23" diameter black powder-coated tubular steel base with built-in foot ring. Seat is 17"w x 16"d x 2" thick. Backrest is 15"w x 12"h. Height adjusts from 21" to 28". Comes complete with a set of locking casters and a set of non-slip floor glides. Optional armrests available on page 39.

No. Fabric color Weight SRP DC208 35 lbs. \$255.00 ea



VARSITY Task Chair

Durable and economical, these task chairs feature pneumatic height control, polypropylene back shell, a height- and depth-adjustable hinged backrest, dual-wheel casters, and a 20" diameter reinforced nylon base. Seat height adjusts from 16" to 21". Seat cushion is 17"w x 16"d x 11/4" thick. Backrest is 15"w x 9"h. Available in black only.

Fabric Color Weight SRP No CH112 Black 16 lbs. \$85.00 ea

ALVIN® Utility Stool

A rugged utility stool on a traditional American-style base, this model features a firm 1" thick black polyurethane swivel seat that is 131/2" in

diameter. The pneumatic lift allows height adjustment from 20" to 25" and the 23" diameter black powdercoated tubular steel base provides excellent stability and comfort with its built-in foot ring. Comes complete with a set of locking casters and a set of non-slip floor glides.

Color Weight SRP No. DC207A Black 20 lbs. \$129.00 ea



SYNCHRO-TILT Painter's Stool Get right up to your easel comfortably

ALVIN®

with this painter's stool. An extremely comfortable and rugged Euro-style stool that features a

13"w x 9"d x 4"h soft black polyurethane seat with lower back support, synchro-tilt mechanism, and height adjustment from 21" to 30". Tilts 6° forward and 7° back. Height and tilt can both be easily adjusted while seated. Great to use while working on large easel paintings, canvas projects, framing, drafting, filing, and much more. The reinforced nylon base is 24" in diameter and comes complete with a set of locking casters and a set of non-slip floor glides.

SRP No. Color Weight \$200.00 ea DC206 Black 20 lbs

Molded **Foam Seat**

ALVIN® Gas-Lift Stool

This versatile stool is a perfect component for any home or office work area that needs draftingheight. It has a swivel feature, pneumatic height control, and an adjustable height between 18" and 26". The 13" diameter

seat is made of super-soft molded foam. Also features a stable, 22" diameter, five-star base on hooded casters.

SRP No. Color Weight \$74.00 ea DC209 Black 13 lbs.

ALVIN® Office Stool

An attractive yet simple stool that will fit well in either the office, shop, or studio. This model features a firm 1" thick black polyurethane swivel seat that



is 131/2" in diameter. The pneumatic lift allows height adjustment from 17" to 25" and the 24" diameter steel-reinforced nylon base provides excellent stability and mobility. Accepts height extension kits CK38, CK49. Comes complete with a set of locking casters and a set of non-slip floor glides.

No.	Color	Weight	SRP
DC207B	Black	19 lbs.	\$126.00 ea

Molded **Foam Seat**

ALVIN® Spacesaver Adjustable-**Height Stool**

Designed with function in mind, this adjustable-height utility stool has a 21/2" thick cushioned black vinyl seat that is 13" in diameter. Telescoping legs facilitate a height range of 24" to 30" in 2" increments. Tubular chrome-plated steel

legs with automatic leveling floor glides. 17" chromeplated ring serves as a footrest and provides added rigidity. Shipping weight 12 lbs. Assembly required.

Color Weight SRP No. SSAS \$79.00 ea Black 12 lbs.

ALVIN® Stackable Stools

Designed to stand up to years of classroom use, these comfortable, stackable stools provide simple, affordable seating for a variety of tasks. They feature

16"w x 101/2"d



oversized seats with ergonomically contoured comfort edges. The handsome matte black frame is made of 7/8" tubular steel legs with welded cross bars at the top and bottom. A choice of Gray or Almond seat color is available. A book rack is welded into place providing handy storage and giving the stool added strength and stability. Pivoting widebased glides adjust to level and won't damage floors. Stools can be quickly stacked and stored when not in use. Packaged and sold two stools per box.

No. 25½" tall	Description	Wt.	SRP
	Bisque Almond seat Fashion Gray seat		\$199.00 bx 199.00 bx

Chairs and Accessories

D-Shaped Armrests

Stylish and contemporary, these armrests feature cushioned

Universal **Foot Ring**

Designed to fit



black polyurethane loops with sliding width adjustment for comfort. Fits chair models CH277, CH290, CH444, CH555, DC208, DC310, and DC410.

Color SRP CH25A Black \$47.00 ea



without taking the chair apart. Left and right halves fit firmly together and can be set at any height. Made from

durable reinforced nylon. 18" in diameter.

Weight SRP Color No. CK52 \$25.00 ea Black 5 lbs

Height **Extension Kits**

These convenient height extension kits easily convert Alvin's office-height chairs into drafting-height models. Each kit includes a strong cylindrical steel shaft with tapered end to lock into the chair base. Adds approximately 71/2" to the height of the chair. Foot ring models can be adjusted vertically and then locked at the desired height. It is recommended that extension kits be attached when the chair is first assembled. All three extension kits fit the



following chair models: CH277, CH290, CH444, CH555, DC205, and DC207B. Only CK38 fits models CH112 and CH222.

No.	Description	SRP
CK38	18" dia. chrome w/black spokes	\$32.00 ea
CK49	21" dia. black ring and spokes	35.00 ea
CK55	Teardrop style, black	35.00 ea

Note: Conversion kits must be attached when chair is first assembled. It is not recommended to add at later time.



Chair Casters and Plastic Foot Glides

Foot glides replace casters where rolling action is not desired. Fit all Alvin chairs and stools except DC204. Sold as a set of five.

No.	Description	SRP
Casters		
CC4	Non-locking, for carpeted floors	\$10.00 st
LC4	Locking, for carpeted floors	15.00 st
SC4	Non-locking soft, for hard floors	16.00 st
Foot Glid	des	
FG5B	Foot glides	10.00 st

Pivoting Adjustable **Armrests**

In addition to adjusting up and down with the push of a button, these comfortable armrests

No.

CH66A

3490BL

have a 40° lateral adjustment to allow you to align your arms with your work surface. Feature four locking height positions for a total range of 21/2", adjustable width positioning, and cushioned black polyurethane. Fits chair models CH277, CH290, CH444, CH555, DC208, DC310, and DC410.

Color

Black

	3498	3490BG
7	7	3490BL
5		



\$56.00 ea

SAFCO® Uber Big and Tall Chairs

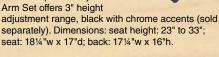
Designed especially for the big and tall person. This chair offers a 500 lb. capacity, extra-wide, deep seat with thick cushioned foam rated for 24/7 use. Features a swivel seat with pneumatic height adjustment, tilt lock and tilt tension on a five-star oversized base with dual hooded casters for added stability. Meets or exceeds ANSI/BIFMA standards. Available in four colors.

Armrests available in black only. Adjustable T-Pad Arms 3" height range. Approximately 27%" to 34%" from floor. Fixed L-Pad Arms approximately 281/4"

No.	Description	Weight	SRP
Office Height			
3490BG	Burgundy	62 lbs.	\$431.00 ea
3490BL	Black	62 lbs.	431.00 ea
3490BU	Blue	62 lbs.	431.00 ea
3490GR	Gray	62 lbs.	431.00 ea
Armrests			
3496	T-Pad	7 lbs.	85.00 ea
3498	L-Pad	7 lbs.	107.00 ea

SAFCO® Metro Extended Height Chair

Contoured back and thickly cushioned sheet for superb comfort. Spring-tilt mechanism with tilt-tension knob, pneumatic seat height control, and chrome-plated adjustable foot ring. 26" aluminum five-star base with chrome finish and two-tone dual-wheel carpet casters. Optional Adjustable



No.	Description	Weight	SRP
3442BL	Black	30 lbs.	\$299.00 ea
3442GR	Dark Gray	30 lbs.	299.00 ea
3495	Black Arm Set	7 lbs.	69.00 ea

Adjustable Height **Armrests**

Adjusting up and down with the push of a button, these comfortable armrests



have four positions for a total range of 21/2". Feature adjustable width positioning and cushioned black polyurethane. Fits chair models CH277, CH290, CH444, CH555, DC208, DC310, and DC410.

No.	Color	SRP
CH55A	Black	\$49.00 ea



SAFCO® SitStar™ Stools

Designed for comfort, safety, and durability. Perfect for industrial, institutional, medical, or computer applications. Oversized tractor-shaped seat is constructed of PVC coated gel molded on a metal frame. Soft polyurethane seat is a generous 19"w x 14"d. Features a chrome base with pneumatic seat height adjustment to fit your individual needs. Available in six colors. Some assembly required.

No.	Color	Weight	SRP
6660BL	Black	23 lbs.	\$304.00 ea
6660BU	Blue	23 lbs.	304.00 ea
6660GN	Green	23 lbs.	304.00 ea
6660GR	Gray	23 lbs.	304.00 ea
6660RD	Red	23 lbs.	304.00 ea
6660YE	Yellow	23 lbs.	304.00 ea




SAFCO® Diesel™ Industrial Stools

For educational, industrial, and institutional markets. Available in open, low-base model or high-base model with fixed foot rest. Both models available with or without the leather padded 12"w x 7"h steel back. Built for rugged use with a steel frame and clear coat pewter finish. Nylon-coated screw lift manually adjusts the vinyl padded 14" diameter seat. Durable non-marring rubber feet protect floors.

No.	Description	Weight	SRP
Low	Base, 15" diameter		
6669	161/2" to 21"h	15 lbs.	\$120.00 ea
6668	W/back, 291/2" to	36"h 19 lbs.	185.00 ea
High	Base, 161/4" diame	ter	
6665	221/2" to 29"h	16 lbs.	136.00 ea
6664	W/back, 36" to 4	103/4"h 23 lbs.	199.00 ea

ALVIN & COMPANY, INC.

P.O. Box 188 Windsor, CT 06095





ALVIN & COMPANY, INC.

P.O. Box 188, Windsor, CT 06095

Toll Free: (800) 444-2584 • Fax: (800) 777-2896

www.alvinco.com